

CONTENTS

CORPORATE INFORMATION	02
NOTICE OF ANNUAL GENERAL MEETING	03
CHAIRMAN'S REVIEW	07
DIRECTORS' REPORT	09
FINANCIAL DATA	22
PERFORMANCE OVERVIEW	23
STATEMENT OF COMPLIANCE	24
REVIEW REPORT TO THE MEMBERS	27
AUDITORS' REPORT TO THE MEMBERS	29
STATEMENT OF FINANCIAL POSITION	32
STATEMENT PROFIT OR LOSS ACCOUNT AND OTHER COMPREHENSIVE INCOME	34
STATEMENT OF CHANGES IN EQUITY	35
STATEMENT OF CASH FLOWS	36
NOTES TO AND FORMING PART	37
PATTERN OF SHAREHOLDING	81
PROXY FORM	85

CORPORATE INFORMATION

Board of Directors

Mr. M. Naseem Saigol Chairman / Non-Executive

Mr. Muhammad Zeid Yousuf Saigol Chief Executive Officer

Mr. Muhammad Murad Saigol Executive

Syed Manzar Hassan

Non-Executive

Mr. Muhammad Omer Farooq Independent

Ms. Sadaf Kashif Independent

Mr. Faisal Riaz Independent

Company Secretary

Khawaja Safee Sultan

Audit Committee

Mr. Muhammad Omer Farooq Chairman Syed Manzar Hassan Ms. Sadaf Kashif

HR & Remuneration Committee

Mr. Faisal Riaz Chairman Mr. Muhammad Zeid Yousuf Saigol Syed Manzar Hassan

Management

Mr. Muhammad Zeid Yousuf Saigol Chief Executive Officer Mr. Ghazanfar Ali Zaidi General Manager Technical Mr. Muhammad Ashraf

Chief Financial Officer

Auditors

A. F. Ferguson & Co. Chartered Accountants

Legal Advisor

LMA | Ebrahim Hosain

Bankers

Bank Alfalah Limited Askari Bank Limited AL Baraka Bank (Pakistan) Limited Habib Bank Limited MCB Bank Limited Faysal Bank Limited National Bank of Pakistan Dubai Islamic Bank Pakistan Limited

Registered Office

301, 3RD Floor, Green Trust Tower, Blue Area Islamabad, Pakistan.

Tel: +92-51-2813021-2 Fax: +92-51-2813023

Project/Head Office

Post Office Raja Jang, Near Tablighi Ijtima, Raiwind Bypass, Lahore, Pakistan.

Tel: +92-42-35392317 Fax: +92-42-35393415-7

Shares Registrar

M/S. Corplink (Pvt.) Ltd.

Wings Arcade, 1-K,Commercial, Model Town,

Lahore, Pakistan.

Tel: +92-42-35839182, 35887262, 35916719

Fax: +92-42-35869037

Lahore Office

PEL Factory, 14-KM Ferozepur Road, Lahore, Postcode 54760, Pakistan.

Tel: +92-42-35920117-8

Company Registration No.

0032461 of 1993-94

Company NTN

0656788-6

Website

www.kel.com.pk

NOTICE OF ANNUAL GENERAL MEETING

Notice is hereby given that the 31st Annual General Meeting of shareholders of Kohinoor Energy Limited will be held on October 24, 2024 (Thursday) at 13:00 at Islamabad Club, Main Murree Road, Islamabad to transact the following business:

- 1. To confirm minutes of the Annual General Meeting held on October 25, 2023.
- 2. To receive and adopt the Annual Audited Accounts of the Company for the financial year ended June 30, 2024 alongwith Directors' and Auditors' Reports thereon.
- 3. To approve three interim dividends already paid @40% i.e. Rs. 4.00 per share, @55% i.e. Rs. 5.50 per share and @50% i.e. Rs. 5.00 per share making a total dividend @ 145% i.e. Rs. 14.50 per share for the financial year 2023-24.
- 4. To appoint Auditors to hold office till the conclusion of the next Annual General Meeting and to fix their remuneration.
- 5. To elect seven directors as fixed by the Board of Directors in its meeting held on August 20, 2024 under Section 159 of the Companies Act, 2017 for a term of three years commencing from October 30, 2024. The retiring Directors are:
 - 1. Mr. M. Naseem Saigol
- 2. Mr. Muhammad Zeid Yousuf Saigol
- 3. Mr. Muhammad Murad Saigol
- 4. Sved Manzar Hassan
- 5. Mr. Muhammad Omer Farooq
- 6. Ms. Sadaf Kashif

- 7. Mr. Faisal Riaz
- 6. Any other business with the permission of the Chair
 - A Statement of material facts under section 166(3) of the Companies Act 2017 pertaining to the election of Directors is being sent to the shareholders alongwith this Notice.

By the order of the Board

Lahore: September 25, 2024 (Khawaja Safee Sultan) Company Secretary

Notes:

- The share transfer books of the Company will remain closed from October 18, 2024 to October 24, 2024 (both days inclusive). Transfers received at our Share Registrar Office M/S CORPLINK (PVT) LIMITED situated at Wings Arcade, 1-K, Commercial, Model Town, Lahore upto the close of business hours on October 17, 2024 will be treated in time for determination of entitlement to attend and vote at the meeting.
- 2. A member eligible to attend and vote at this meeting may appoint his / her proxy to attend and vote instead of him/her. Proxies in order to be effective must reach the Company's Head office situated at Near Tablighi Ijtima, Raiwind Bypass, Lahore, not less than 48 hours before the time for holding the. A member shall not be entitled to appoint more than one proxy. Proxies of the Members through CDC shall be accompanied with attested copies of their CNIC. In case of corporate entity, the Board's Resolution/power of attorney with specimen signature shall be furnished along with proxy form to the Company. The members through CDC are requested to bring original CNIC, A/C No. and Participant ID to produce at the time of attending the meeting. Shareholders are requested to immediately notify their change in address, if any to share registrar.

NOTICE OF ANNUAL GENERAL MEETING

3. As per Section 72 of the Companies Act, 2017, the shareholders having physical shares are requested to convert the shares into book-entry (CDC).

4. The Company's Annual Report 2024 can be accessed and downloaded from KEL's website using the following link or scanning the QR Code.

https://kel.com.pk/ANNUAL%20REPORT%202024.pdf

5. Participation in the AGM through Video link Facility

The SECP through its Circular No. 4 dated 15 February 2021 and Circular No. 6 dated 03 March 2021 has directed listed companies to arrange participation of shareholders in Annual General Meeting through Video Link Facility in addition to allowing physical attendance by the members. The members who are willing to attend and participate in the AGM can do so through video-link via smartphones, computers, tablets, etc. To attend the AGM through video-link, members are requested to get their following particulars registered by sending an email or WhatsApp at the number/address given below, at least 48 hours before the time of the AGM, and download at https://kel.com.pk/page-investor-information.

Name	Folio/CDS Account No.	CN	IC No	Cell phone	Email
Signature	of Member	1			
WhatsApp	0341-0780786	Email	j.manzo	or@kel.com.pk	

Upon receipt of requests, the video-link login credentials will be shared with the interested shareholders on their email addresses or WhatsApp messages. The members can send their comments/suggestions related to the agenda items of the meeting through the above-mentioned means.

6. E-Voting/Voting by Postal Ballot

Pursuant to Companies (Postal Ballot) Regulations, 2018, for the purpose of election of directors, where in case number of contestants are more than the number of directors to be elected, members will be allowed to exercise their right to vote through postal ballot, that is voting by post in accordance with the requirements and procedures contained in the aforesaid Regulation

7. Election of Directors

Any person who seeks to contest the election of directors shall file at Head Office of the Company, Near Tablighi Ijtima, Raiwind Bypass, Lahore, not later than 14 days before the day of the meeting, notice of his/her intention to offer himself/herself for election of directors together with:

- a) Consent to act as Director as required under Section 167(1) of the Companies Act, 2017.
- b) Consent to act as Director in Form-28, as prescribed under the Companies (General Provisions and Forms) Regulation, 2018;
- Declaration in respect of being complaint with requirements of the Code of Corporate Governance and the eligibility criteria as set out in the Section 153 of the Companies Act, 2017 to act as Director or an independent Director of a listed Company; and
- d) Detailed profile along with office addressed for placement onto the Company's website within 14 days prior to the date of election in terms of SRO dated December 10, 2015.

e) A director must be holding qualification share of the Company at the time of filing of his / her consent to act as director. The aforesaid qualification shall not be applicable for instances mentioned in Section 153(i) of the Act;

- f) Attested copy of valid CNIC and NTN;
- g) Independent director(s) will be elected through the process of election of director in terms of section 159 of the Act and he/she shall meet the criteria laid down in Section 166 of the Act, the Companies (Manner and Selection of Independent Directors) Regulations 2018 and Guide Book on Corporate Governance and Frequently Asked Question June 5, 2020, accordingly the following additional documents are to be submitted by the candidates intending to contest election of directors as an independent director:
- Declaration by independent director(s) under Clause 6(3) of the Listed Companies (Code of Corporate Governance) Regulation 2019;
- Undertaking on non-judicial stamp paper that he / she meets the requirements of sub-regulation (1)
 of Regulation 4 of the Companies (Manner and Selection of Independent Directors) Regulations,
 2018;
- The Final list of contesting directors will be circulated not later than seven days before the date of said meeting, in term of section 159 (4). Further, the website of the Company will be updated with the required information.
- h) In election of Directors, voting shall be held for three categories: (i) Female Director, (ii) Independent Directors, (iii) Other Directors

THE STATEMENT UNDER SECTION 166(3) OF THE COMPANIES ACT 2017

Independent director(s) shall be elected through the process of election of director in terms of section 159 of the Act and he/she shall meet the criteria laid down in Section 166 of the Act, the Companies (Manner and Selection of Independent Directors) Regulations.

None of the Directors of the Company have any personal interest in the aforesaid Special Business except in their capacity as Shareholders or Directors of the Company.

Lahore: September 25, 2024 (Khawaja Safee Sultan) Company Secretary

اطلاع برائے سالانہ اجلاس عام

تمام متعلقہ افراد کومطلع کیا جاتا ہے کہ کو وٹو رانر جی لمیٹڈ کے شئیر ہولڈرز کا اکتیسواں سالا نہ اجلاس عام 24 اکتو بر2024 (بروز جمعرات) دوپیرایک بجے (01:00) پر اسلام آباد کلب، مین مری روڈ، اسلام آباد میں مندرجہ زیل امور کی انجام دہی کیلئے مُنعقد کیا جائے گا:

1 ـ سالانه اجلاس عام منعقده 25 اكتوبر 2023 كى كاروائي كى توثيق

2۔ کمپنی کے سالا نہ آڈٹ شدہ حسابات برائے 30 جون 2024 کونتم ہونے والے مالی سال اور ڈائیر یکٹرز وآڈیٹرز کی رپورٹس کی وصولی اور قبولیت

3- تين عُبُوري ڏيوڏ نڏز جسابّ 40% ليني 4.00رو ٻه في شيئر)، 55% ليني 5.50رو ٻه في شيئر) اور 50% ليني 5.00رو ٻه في شيئر) جو که روان سال ميں پہلے ادا کئے جا بيجے ہيں۔ گوياگل ڈ یوڈ نڈ بحساب 145% (بیٹن 14.50 رویے فی شیئر) برائے 30 جون 2024 کوئتم ہونے والے سال کی منظوری دینا

4۔آئندہ سالا نہ اجلاس عام تک کمپنی کے آڈیٹرز کی تقرری اور مشاہرے کا تعین

5 کمپنیز ایک مجریہ 2017 کے سیکشن 159 کے تحت بورڈ کی جانب ہے 30 اکتوبر2024 ہے تین سال کی مُدت کیلئے 20 اگست 2024 کو ہونے والے بورڈ آف ڈائر کیٹرز کے اجلاس میں طے کردہ تعداد میں سات ڈائر بکٹرز کا انتخاب کرنا۔ سکد وش ہونے والے ڈائر بکٹرز درج ذیل ہیں:

2. جناب محمد زیدیوسف سهگل 3. جناب محمر اوسهگل

1. جناب ايمنسيم سهگل

6. محتر مه صدف كاشف

5. جنا*ب محر*عمر فاروق

4. جناب سيدمنظرحسن

7. جناب فيصل رياض

6۔ چیئر مین کی اجازت سے دیگرامور کی انحام دہی

A Statement of material facts under section 166(3) of the Companies Act 2017 pertaining to the election of Directors is being sent to the shareholders alongwith this Notice.

لا بور:	لمجكم بورد
25 تتبر 2024	خواجه صفی سلطان (شمینی سیکرٹری)

1- كېنى كى شيئر ز ارانىفرىكس 18 اكتوبر2024 تا 24 اكتوبر2024 (بشمول دونوں امام) بندر ہيں گي ۽ جارے شيئر رجيٹر ارآفس M/S Corplink (Pvt) Ltd ونگر آركيٹر ، کامشل، ماڈل ٹاؤن ،لا ہور 17 اکتوبر2024 کودفتری اوقات تک موصول ہونے والی ٹرانسفرزمیٹنگ میں حاضری کی اہلیت کے لئے بروقت اوراہل تصور ہونگی۔

2۔اس میٹنگ میں شرکت کرنے اورووٹ دینے کااہل ممبرا نیا پراکسی مقرر کرسکتا ہے۔سٹمپ، دستخطا ورتصد لق شدہ پراکسیز کمپنی کے ہیڈا فس کوہ نورانر جی لمبیٹڈ واقع نز زملیغی اجتماع ،رائیونڈ بائی پاس، لاہور یر میٹنگ کے وقت سے اڑتالیس گھنٹے تبل تک موصول ہونالازم ہیں، ورنہ قابل قبول نہ ہوں گی ۔ سینٹرل ڈیازٹری ا کاؤنٹ ہولٹرز کیلیئے قومی شناختی کارڈیا فائدہ حاصل کرنے والے مالک کے پاسپورٹ کی تصدیق شدہ کا بی ہمعہ براکسی فارم فراہم کرناضروری ہے۔کارپوریٹ تنحصیت کی صورت میں بورڈ آف ڈائیریکٹرز کی قراردادا مختارنامہاورد شخطانمونہ(بجزا سکے کہ سلے فراہم نہ کی گئی ہو) ہمعہ کپنی کے براکسی فارم جمع کرائے جائیں گے۔ پراکسی میٹنگ کے وقت اینااصل شناختی کارڈیااصل پاسپورٹ مجمعہ اکاؤنٹ نمبر برائے شاخت فراہم کرےگا۔

3- کمپنیزا یک 2017 کے سیشن 72 سے تحت تمام لسط کمپنیز کوایئے تمام فزیکل شیئر زکو مجوزہ بک انٹری (CDC) میں تبدیل کرنے کی ضرورت ہے لہذا تمام فزیکل شیئر زر کھنے والے شیئر ہولڈرز سے

درخواست ہے کہ وہ جلداز جلدا بے شیئر زکو یک انٹری (CDC) میں تنبر مل کروالیں۔ 4- كېنى كى سالاندريورپ 2024 كىپنى كى دىيەسائٹ سے ديئے گئے لنگ ،QRL كوۋكے ذريعے ڈاؤن لوۋكى حاسكتى ہے

https://kel.com.pk/ANNUAL%20REPORT%202024.pdf

5۔ایسای تی نی نے اپنے سرکلرنمبر 4 مئور نے 15 فرور 2020 اور سرکلرنمبر 6 مئور نے 3 مارچ 2021 کے ذریعے لیڈ پینیز کو بدایت کی ہے کہ وہ ممبران کی جسمانی حاضری کی اجازت دینے کے علاوہ ویڈیو لنک کی ہولت کے ذریعے سالا نہ جزل میٹنگ میں شیئر ہولڈرز کی نئر کت کا اہتمام کریں۔ جومبران AGM میں نئر کت کےخواہشمند ہیں وہ ویڈیولنک کے ذریعے سارٹ فونز ،کمپیوٹرز ،ٹمپیلیٹ وغیرہ کے ذریعے اپیا کرسکتے ہیں ویڈیولنک کے ذریعے AGM میں شرکت کیلئے ممبران سے درخواست کی جاتی ہے کہ وہ ای میں جھیج کراپنی درج ذیل تفصیلات رجشر کروائیں یا AGM کے وقت سے کم از کم 48 گھنٹے بہلے نیچے دیئے گئے نمبر استے پروٹس ایپ کریں اور https://kel.com.pk/page-investor-information سے ویڈیولنگ ڈاؤن لوڈ کریں۔

Name	Folio/ CDC A/C	CNIC	MobileNo.	Email

Member Signature

Email j.manzoor@kel.com.pk Whatsapp 0341-0780786

ویڈ پولنک کی وصولی پرویڈ یولنک کیLoginمعلومات ولچیسی رکھنے والے شیئر ہولڈرز کے ساتھ انکی ای ممیل یاوٹس ایپ پرشیئر کی جائیں گی ممبران میٹنگ ایجنڈے کے متعلق ایپ تبھرے اور مشورے نہ کورہ ذرائع سے بھیج سے ج

6۔اگرخود کونتنب ہونے کی پیشکش کرنے والے افراد کی تعداد طے شدہ ڈائر بکٹرز کی تعداد سے زائد ہے تو نمینی اپنے ممبران کو نمینیز (پوٹل بیٹ) ریگولیشنز 2018 کی دفعات کے مطابق پوٹل بیلٹ کے ذریعے ووٹنگ کے اختیارات فراہم کرے گی۔

7۔ کوئی بھی شخص جو کہ ڈائر کیٹر کے اُبتخاب میں حصہ لینے کا خواہ شمند ہوا سکوسالا نہ اجلاس منعقد ہونے سے 14 دن پہلے مپنی کے ہیڈ آفس میں ڈائر کیٹرز کے انتخاب میں حصہ لینے کے لئے اپنی رضامندی کے متعلق درخواست جمع کروانا ہوگی ،جس کے ساتھ مندرجہ ذیل کوائف بھی جمع کروانے ہوئگے :

الف) كمپنيزا يك 2017 كيشن (1) 167 كے تحت بطور ڈائر يكٹر فرائض منصبی اداكرنے كی درخواست

ب) ڈائز کیٹر کےانتخاب میں حصہ لینے کے لئے اپنی رضامندی کی درخواست فارم28 پر جیسیا کہ کمپنیز ریگولیشنز 2018 کے جزئل فارمزاور پروویژنز میں وضع کیا گیا ہے

ج) ڈائر کیٹر کے انتخاب کے لئے اپنی درخواست کوڈ آف کارپوریٹ گوورننس کی تجویز کردہ ہدایات اور کمپنیزا کیٹ 2017 کے سیشن 153 میں وضع کی گئی اہلیت کے معیار کے مطابق اپنی درخواست بطور ڈائر کیٹریا آزاد ڈائر کیٹر بیش کرنا

د) سیکورٹیز اینڈ ایجینی نمیشن آف پاکستان (SECP) کے 10 SRO کرمبر 2015 کے مطابق الیکش کی تاریخ سے 14 دن پہلے اپناتفصیلی پروفائل ہیڈ آفس میں جمع کرانا ہوگا تا کہ ویب سائٹ پر آویزال کیاجا سکے

. ذ)ایک امیدوارکے پاس ڈائر کیٹر کے انتخاب میں حصہ لینے کے لئے اپنی رضامندی کی درخواست دیتے وقت کواپیکیشن شیئر زہونا ضروری ہیں۔ ندکورہ کواپیٹیکیشن شیئر زکاکپینزا کیٹ 2017 کے پیشن(i) 153 میں بیان کردہ ڈنک پراطلاق نہیں ہوگا

ز) قومى شناختى كار ڈاور قومى ئىكس پيھيكىپ كى مصدقہ نقول

س) آزاد ڈائر کیٹر کمپنیزا کیٹ 2017 کے سیشن 159 میں وضع کی گئی ڈائر کیٹر کے انتخاب کی ہدایات کیمطابق نتخب ہوں گے۔اورانکو کمپنیزا کیٹ 2017 کے سیشن 156 میں دیے گئے طریقہ کار، کمپنیز ریگولیشنز (آزاد ڈائر کیٹر کے انتخاب کا طریقہ کار) SECP اور SECP کی جاری کر وہ کوڈآف کارپوریٹ گوورننس کی 5 جون 2020 کی گائیڈ میں دیے گئے سوالات کے معیار پر پورااتر نا۔انئے مطابق آزاد ڈائر کیٹر زکومندر رحد ذکل کچھ اضافی دستاویزات جمع کروانی مڑس گی:

كىينىزرىگولىشىز 2019(كوۋاف كار پورىڭ گوورنىس)شك نمبر 6(3) كىمطابق بطورا زاد دائر كىشر درخواست مو

۔ نان جوؤیشل اشامپ پیپریراس بات کا اعادہ کہ و کمپینیزریگولیشنز (آزادڈ ائریکٹر کے انتخاب کا طریقہ کار) 2018 کے تقاضوں کو پورا کرتا ہے۔

نیسند. کمپنیزا یک 2017 کے سکتن 159(4) کے مطابق امیدواروں کی حتمی فہرست مذکورہ اجلاس کی تاریخ سے سات دن پہلے جاری کردی جائے گی مزید رہے کمپنی کی ویب سائٹ کو مطلوبہ معلومات کیمطابق اپ ڈیٹ کر دیا جائے گا۔

ش) ڈائر کیٹرز کے انتخاب کیلئے ووٹنگ تین زمروں میں ہوگی اے خاتون ڈائر کیٹرز، ۲۔ آزاد ڈائر کیٹرز ۳۔ دیگر ڈائر کیٹرز

THE STATEMENT UNDER SECTION 166(3) OF THE COMPANIES ACT 2017

Independent director(s) shall be elected through the process of election of director in terms of section 159 of the Act and he/she shall meet the criteria laid down in Section 166 of the Act, the Companies (Manner and Selection of Independent Directors) Regulations.

None of the Directors of the Company have any personal interest in the aforesaid Special Business except in their capacity as Shareholders or Directors of the Company.

خواجه فی سلطان (تمپنی سیرٹری) لاہور: 25 ستمبر 2024

چيئر مين جائزه

بورڈ آف ڈائز کیٹر کی جانب سے مجھے آپ کواکتیںویں سالا ندر پورٹ پیش کرنے میں خوشی محسوس ہورہی ہے۔اس رپورٹ میں ہم کوہ نورانر جی لمیٹڈ کے کاموں اور آپریٹنگ ماحول کی 30 جون 2024 کوئتم ہونے والے آڈٹ شدہ مالی حسابات کا جائزہ فرا ہم کررہے ہیں۔

آپ کی کمپنی کے بورڈ آف ڈائر کیٹر پلانٹ آپریشنز کومکوٹر اور مستقل محفوظ بنانے کے لئے سینئر مینجنٹ کے ساتھ ہر وقت را بطے میں ہے۔ یہ بات بھی ریکارڈ پرلاتے ہوئے کو تی محسوس ہور ہی ہے کہ آپ کی کمپنی کے تقریباً 138 فک ٹائم کام کرنے والے افراد کی ایک پُر جوش ٹیم موجود ہے جو کہ ماہر پیشہ ور، قابل انجینئر زاور ہنر مندا فراد کی قوت پر مشتمل ہے جو ایماندار کی اور محنت کے ساتھ کمپنی کی خدمت کر رہے ہیں جسکی وجہ ہے 27 آپریشنل سال گزر جانے کے باوجود پاور کمپلیکس محفوظ ، بہترین اور انتہائی مکوثر کا مظاہرہ کرر ہاہے۔

کمپنی نے رواں سال 24-2023 میں بعداز ٹیکس 1,600 ملین روپے کا منافع کمایا ہے اور فی شیئر آمد نی 44.6روپے رہی جبکہ اسکے مقابلے میں پچھلے سال کمپنی کا بعداز ٹیکس 1,573 ملین روپے تھا جبکہ فی شیئر آمد نی 9.29روپے تھی۔ آپ کو یہ بتاتے ہوئے خوشی محسوس ہورہی ہے کہ بورڈ آف ڈائر کیٹر کی سفار شات پرزیر جائزہ مالی سال کے دوران پہلے ہی تین عبوری ڈیوڈ نڈ بالتر تیب % 40 ستمبر 2023 ، % 55 نومبر 2023 اور % 50 مئی 2024 میں ادا کر دیئے گئے ہیں جو مالی سال کے دوران پہلے ہی تین عبور کی ڈیوڈ نڈ بالتر تیب % 40 ستمبر 2023 ، % 55 نومبر 2023 اور % 50 مئی 240 مئل کر دیئے گئے ہیں جو مالی سال کے دوران پہلے ہی تین عبور کی ڈیوڈ نڈ بالتر تیب % 40 ستمبر 2023 ، شور 2023 کے لئے کل ملاکر % 145% ہتا ہے۔

مجھے یقین ہے کہ ہماری مختی ٹیم ، پُرعز مینجنٹ کی قیادت اور بورڈ آف ڈائر کیٹر کی رہنمائی میں کمپنی کےسر مایہ کاروں کو بہترین منافع فراہم کرتی رہے گی۔ میں تمام اسٹیک ہولڈرز کی مسلسل جمایت کے لئے ایک بار پھرآپ کاشکریہادا کرتا ہوں۔


ايمنسيم سهكل

•• ,

لاجور

25 ستبر 2024

CHAIRMAN'S REVIEW



On behalf of the Board of Directors, I have great pleasure in presenting you the Thirty First Annual Report providing an overview of Kohinoor Energy Limited's operations, our operating environment and the Audited Financial Statements for the year ended June 30, 2024.

The Board of your Company is closely engaged with senior management for ensuring consistency in safe, reliable and efficient operations of the plant. it is pleasurable to put on record that your Company has a dedicated and enthusiastic team of nearly 138 fulltime working people comprises of professionals, qualified engineers and skilled workforce who are serving to the Company with honesty and hardworking. Therefore, despite of the lapse of the 27 operational years the power complex is demonstrating the safe, reliable and the most efficient operations.

During the Financial Year 2023-2024 the Company posted net profit after tax of Rs.1,600 million by demonstrating earning per share (EPS) of Rs. 9.44 as compared to net profit after tax of Rs. 1,573 million with an EPS of Rs. 9.29 demonstrated last year. It takes immense pleasure to inform you that during the financial year under review upon the recommendations of the Board of Directors three interim dividends have already been paid @40% in September 2023, @55% in November 2023 and @50% in May 2024 respectively, making cumulative dividend distribution for the financial year 2023-24 @145%.

I am confident that our hardworking team, led by well experienced and committed management team guided by a strong Board of Directors, will continue to deliver sustainable and growing returns to investors of the Company. I thank you all again for your on going support.

Lahore: September 25, 2024 M. Naseem Saigol Chairman

DIRECTORS' REPORT



The Board of Directors feels pleasure to present the Annual Report together with the audited financial statements of the Company for the financial year ended June 30, 2024.

Principal Activities

The principal business objective of the Company is to own, operate and maintain a furnace oil fired power station with a net capacity of 124 MW (gross capacity of 131.44 MW).

Financial Results

We report that during the year financial year 2023-24, total sales of the Company stood at Rs. 10.010 billion compared to Rs. 12.583 billion in the last financial year. The dispatch of electricity was comparatively lower than that of the previous Financial Year. The dispatch was comparatively lower, however the devaluation of Pak Rupees and lower number of major maintenances contributed to higher profits in comparison to last year. The company earned net profit after tax of Rs. 1,600 million yielding the earnings per share (EPS) of Rs. 9.44 as compared to Rs. 1,573 million (EPS 9.29) during the last financial year. The summarized financial result of the Company for the year ended June 30, 2024 is as follows:-

Rupees in Thousand	2024	2023
Profit before taxation	1,602,502	1,575,006
Taxation	(2,004)	(1,539)
Profit after taxation	1,600,498	1,573,467
Other comprehensive income / (loss)	-	-
Total comprehensive income for the year	1,600,498	1,573,467
Un-appropriated profit brought forward	3,688,506	3,216,520
Available for appropriations	5,289,004	4,789,987
1st Interim Dividend 2023-24 @ 40% (1st Interim Dividend 2022-23 @ 15%)	(677,834)	(254,188)
2nd Interim Dividend 2023-24 @ 55% (2nd Interim Dividend 2022-23@ 30%)	(932,022)	(508,376)
3rd Interim Dividend 20232-24 @ 50% (3rd Interim Dividend 2022-23@ 20)	(847,293)	(338,917)
	(2,457,149)	(1,101,481)
Un-appropriated profit carried forward	2,831,855	3,688,506
Earnings per share Rupees	9.44	9.29

The status of the matter related to the imposition of liquidated damages (LDs), as detailed in Note 12.1(i) and 12.1(ii) to the financial statements, is the same as reported to you earlier. The management and the legal advisors of the Company are of the view that there are adequate grounds to defend the claim for such LDs; therefore, no provision has been made in these financial statements.

Moreover, on the matter related to sales tax demand raised by the Federal Board of Revenue (the FBR) as detailed in Note 12.1(iii) to the financial statements, we report that the matter is at the Supreme Court of Pakistan. The management is of the view that since there are meritorious grounds to defend the case; therefore no provision for the demand has been made in these financial statements.

Moreover, with respect to the matter of a sales tax demand of Rs. 184.13 million raised by the Deputy Commissioner Inland Revenue ('DCIR') on account of the inadmissible input tax as detailed in Note 12.1(iv) to these financial statements. Subsequent to the year's end, Commissioner Inland Revenue (Appeals) adjudicated the case and out of total demand of Rs. 184 m, deleted the demand of Rs. 153 million relating to the disallowing of the input tax based on the apportionment of expenses relevant to the Capacity Purchase Price, whereas the remaining amount of Rs. 31 million is annulled and remanded back to the DCIR for fresh adjudication. Hence, the demand against the said order stands NIL.

Dividend Distribution

During the financial year under review upon recommendations of the Board of Directors of the Company, three interim dividends have already been paid @40% in September 2023, @55% in November 2023 and @50% in May 2024 respectively, making cumulative dividend distribution for the financial year 2023-24 @145%.

Operations

We report that during the financial year under review, the dispatch of electricity was lower than that of the previous financial year. Therefore, the power plant by running at 19.06%, delivered 207,615 MWh of electricity as compared to the 30.30 % capacity factor (329,160 MWh) delivered during the previous financial year. Moreover on account of maintenance activities, we report that during the FY 2023-24, three major maintenances were carried out while during the FY 2022-23 one major maintenance was carried out. All of the planned and unplanned maintenances have been successfully carried out by our internal technical team in accordance with the budgeted and estimated numbers. We feel pleasure to report that all the engines and their respective auxiliary equipments are in good condition for safe and reliable operations.

The board takes immense pleasure to report that the Company in maintaining its track record has successfully qualified the Annual Dependable Capacity Test (ADC), conducted by the Power Purchaser on June 07, 2024. The power complex has demonstrated the capacity of 128.77 MW which is pretty higher than the net contractual capacity of 124 MW. Alhamdu Lilla, it is pertinent to mention that the power complex despite of surpassing 27 operational years is still in robust, excellent and reliable condition. The Board of Directors recognizes and appreciates the hardworking and dedication of the employees of the Company that resulted in such a remarkable achievement.

Risk Management

The finance department of the Company is carrying out the Risk management under the principles and directions of the Board. The Board provides principles for overall risk management, as well as policies covering specific areas such as foreign exchange risk, interest rate risk, credit risk and investment of excess liquidity. The risk management principles are geared to identifying and analyzing the risks to which the Company is exposed to and establishing the appropriate control mechanisms. The principles of risk management and the processes applied are regularly reviewed, taking due regard and changes in the sector and in the activities of the Company. The ultimate goal is to develop controls, based on the existing training management guidelines and conscious approach to risks.

DIRECTORS' REPORT



Operational Risks

We take pleasure that the management being vigilant has established a very comprehensive system for recognition and management of operational risks. The Quality & EHS department of power plant is fully responsible to discharge its responsibilities to identify, measure and to take necessary steps for addressing and mitigating the probabilities of malfunctioning or any unforeseen event. Standard Operational Procedures (SOPs) and contingency plans equivalent to international quality standards are in place. The SOPs at power complex have been implemented to ensure the safe and reliable operations of the power complex.

Financial Risks

The financial risk management is disclosed in note 34 to these financial statements of the Company.

Credit Rating

We report that the Pakistan Credit Rating Agency (PACRA) has maintained the same rating as awarded last year i.e. "AA" (Double A) and "A1+"(A one plus) for the long-term and short-term entity ratings of the Company respectively. It reflects stable business profile emanating from a secured regulatory structure. This entails sovereign guaranteed revenues and cash flows, given adherence to agreed performance benchmarks. The Company meets its availability and efficiency levels which is an outcome of technically sound O&M team, robust systems and controls, and strong governance structure.

Statements in compliance to the Code of Corporate Governance (CCG)

The Directors state that:

- The financial statements, prepared by the management of the Company, present its state of affairs fairly, the result of its operations, cash flows and changes in equity;
- Proper books of account of the Company have been maintained;
- Appropriate accounting policies have been consistently applied in preparation of financial statements and accounting estimates are based on reasonable and prudent judgment;
- International Financial Reporting Standards, as applicable in Pakistan, have been followed in preparation of financial statements:

- The system of internal control is sound in design and has been effectively implemented and monitored;
- There are no significant doubts upon the Company's ability to continue as a going concern
- The key operating and financial data of last six years is attached to the report.
- During the financial year under review the Board of Directors (BoD) and the Audit Committee (AC) met, each for six times. The names of the persons who remain on the board during the FY 2023-24 and their attendance are as follows:

	Attendance	
Name of Directors	BOD	AC
Mr. M. Naseem Saigol	6/6	
Mr. Muhammad Zeid Yousuf Saigol	6/6	
Mr. Muhammad Murad Saigol	6/6	
Syed Manzar Hassan	6/6	6/6
Mr. Muhammad Omer Farooq	6/6	6/6
Ms. Sadaf Kashif	6/6	6/6
Mr. Faisal Riaz	6/6	

- During the financial year under review the Human Resource and Remuneration Committee met for one time and Mr. Muhammad Zeid Yousuf Saigol, Mr. Faisal Riaz and Syed Manzar Hassan attended the said meeting.
- During the year under review the Company's executives traded total 37,000 shares of the Company. Besides this no other trading in shares was performed by the directors, executives, their spouses and minor children.
- The Company has established Employees Provident Fund and registered with the concerned authority as detailed in note 10 to these financial statements. The unaudited value of the Kohinoor Energy Employees Provident Fund as on June 30, 2024: 47.40m (44.33m in 2023).
- The Board has formed Audit Committee. It comprises of three non-executive directors. And an independent director is the Chairman of the Committee
- The Board as required by CCG for reporting on trade in shares of the Company, has defined that the expression 'Executive' shall means the CEO, COO, CFO, Head of Internal Audit, Company Secretary and the Managers / Departmental Heads of the Company by whatever name called.

Corporate Social Responsibility (CSR)

Kohinoor Energy Limited ("the KEL") strongly believes in discharging its responsibilities as a corporate member of Pakistan and acts as a contributory member of the society. KEL fulfills its Corporate Social Responsibilities (CSR) in a manner that positively impacts its community. The Education and the Health Care are the focus areas of KEL's CSR Plan.

a) Medical Facility

KEL as a socially aware and responsible organization paying attention to one of the CSR programs is providing free medical assistance to the deserving people of the surrounding area of the power complex. A competent medical team comprising of qualified Doctor and its nursing staff is serving the patients with full devotion and dedication. During the FY 2023-24 total 8126 deserving patients have been provided with medical care at a cost of Rs. 7.75 million.

DIRECTORS' REPORT



b) Education Facility

The Company is contributing to its second CSR program by providing free education to the deserving children of the adjacent community of power complex. We feel pleasure to report that during the corresponding financial year 2023-24, total 63 students are being provided with education, of which the earliest 05 batches of students have passed out secondary school certificate and 02 batches of students have passed out high secondary school certificate. KEL has consistently been extending its generosity towards the improvement of surrounding community through contribution in support for education of the society and, during the year, Rs. 3.59 million have been spent on account of education program of CSR.

Impact on Environment

We work meticulously to reduce our environmental impacts from the procurement of raw materials to the generation of electricity. Our environmental stewardship initiatives help protects the environment while improving efficiency, reducing costs and using energy and natural resources efficiently.

Our environmental policy achieves the following objectives:

- Improve the efficiency and sustainability of our business activities and products
- Reduce wastes and prevent environmental pollution.
- Use energy and natural resources efficiently.

We recognize the interrelated nature of these three priorities. Our work in one area unavoidably affects the others. Therefore, KEL have developed comprehensive management and governance systems to ensure that environmental considerations are fully integrated into our day-to-day planning and operations.

We seek to identify and mitigate climate-related challenges and risks that are posed to our supply-chain and operations through our management and policies. Reducing our environmental footprint in our operations is a core part of KEL's business strategy as we respond to global external pressures, such as climate change, extreme weather events and growing resource scarcity. Through developing policies and making responsible choices that allow us to react quickly and be flexible when responding to such events, we ensure that our businesses and operations are resilient, and that we operate in an environmentally and socially responsible manner.

Our environmental impacts are closely interconnected and our approach to managing them must be integrated as well. We have developed comprehensive management and governance systems that reflect our priorities and ensure they are fully incorporated within our day-to-day planning and business processes. Our commercial operations are designed to achieve the objective of reducing our environmental footprint. We work towards a sustainable future whilst keeping the Company's interest in mind.

Our environment, health and safety strategy – commits us to advancing KEL Environment, Health and Safety (EHS) by:

- Developing a work environment that promotes employee health and productivity and strives to be injury-free.
- Conserving our natural resources by improving the efficiency and sustainability of our operations, reducing greenhouse gas emissions and water use and minimizing waste.
- Continuing to strengthen EHS practices across all aspects of the business, in addition to maintaining compliance with applicable requirements.

Internal Control System of the Company

The management has adopted as far as practicable, all the internal control policies and procedures in achieving management's objectives of ensuring, as far as practicable, the orderly and efficient conduct of its business, including adherence to management policies, safeguarding of assets, prevention and detection of fraud and error, accuracy and completeness of accounting records, and timely preparation of reliable financial information.

Auditors

The present statutory auditors of the Company M/s A. F. Ferguson & Co. Chartered Accountants retire and being eligible, offer themselves for reappointment. The Audit Committee and the Board of Directors of the Company have endorsed their re-appointment for shareholders consideration in the forthcoming AGM.

Pattern of Shareholding

A statement of pattern of shareholding and additional information as at June 30, 2024 is annexed to the Annual Report.

Acknowledgement

The Board recognizes and appreciates the valuable shareholders, Central Power Purchasing Agency (CPPA), PPIB, financial institutions and, Wartsila, ABB, Pakistan State Oil and other business partners for their trust and continued support to the Company. We also appreciate all of the executives and staff members of the Company for their hard work, dedication and commitment with the Company and we are sure that the same spirit of commitment will remain continue in the years to come.

For and on behalf of the Board

M. Zeid Yousuf Saigol
Chief Executive Officer

Lahore: September 25, 2024 Syed Manzar Hassan Director

ڈائر یکٹرزرپورٹ

بورڈ آف ڈائر یکٹرز کمپنی کے مالی حسابات کے ساتھ سالانہ رپورٹ برائے مدیختمہ 30 جون 2024 خوشی محسوں کرتے ہوئے پیش کرتے ہیں۔

اہم سرگرمیاں

کمپنی کا بنیا دی مقصد فرنس آئل ہے چلنے والے 124 میگاواٹ کی خالص گنجائش (کل استعداد 131.44 میگاواٹ) بجلی گھر کی ملکیت،اسے چلانااوراس کی دیکھ بھال کرنا ہے۔

مالى نتائج

ہم رپورٹ کرتے ہیں کہ2022-2022 کوختم ہونے والے مالی سال کے دوران کمپنی کی مجموعی فروخت آمدنی 10,010 ملین روپے تک پنٹی گئی جبگر شتہ مالی سال میں 12,583 ملین روپے ریکارڈ کی گئی تھی ۔ بجلی کی تربیل چھلے مالی سال سے کم رہی۔ تاہم امریکی ڈالر کے مقالبے میں روپے کی قدر میں کمی اور کم تعداد میں میجمینٹیئٹر نے کمپنی کے بیٹز رپوینیو کے اضافے میں اہم کر دار اوا کیا۔ کمپنی کے نے 1,600 ملین روپے کا بعداز کیس منافع 1,573 ملین روپے اور فی حصص آمدنی 29.24 و پے تھی کے سال بعداز کیس منافع 1,573 ملین روپے اور فی حصص آمدنی 29.24 و پے تھی۔ کہنی کے سال نہ مالی بنائج 300 ہون 2024 کے اختتام پر درج ذیل ہیں:

2023	2024
وییے ہزار میں)	<i>)</i>)

	<u>_</u> 977	ביתוניים)
قبل از کیکس منافع	1,602,502	1,575,006
ئيس	(2,004)	(1,539)
- بعدا زئیکس منا فع	1,600,498	1,573,467
دیگرجامع آمدنی ا(خباره)	-	-
كل وسيع جامع آمد ني برائ سال	1,600,498	1,573,467
غيرمخض شده منافع	3,688,506	3,216,520
	5,289,004	4,789,987
پېلاعبورى منافع منقسمه 24-2023 -%40 (پېلاعبورى منافع منقسمه %15 جومالى سال 23-2022 ميں ادا كيا گيا)	(677,834)	(254,188)
دوسراعبوري منافع منقسمه 24-2023 -%55 (دوسراعبوري منافع منقسمه %30 جومالي سال23-2022 مين اداكيا گيا)	(932,022)	(508,376)
تيسراعبوري منافع منقسمه 24-2023 -%50 (تيسراعبوري منافع منقسمه %20 جومالي سال23-2022 ميس اداكيا گيا)	(847,293)	(338,917)
	(2,457,149)	(1,101,481)
غيراداشده منافع	2,831,855	3,688,506
آمدنی فی شیئر	9.44	9.29

مالیاتی بیانات پرنوٹ (i). 12.1 اور (ii) یہ 12.1 میں تفصیل کے مطابق کیوٹی یٹ ڈ ٹیجز (LDs) کے نفاذ سے متعلق معاطی ک صورتحال وہی ہے جوآپ کو پہلے اطلاع دی گئی تھی۔ کہنو ٹی ٹیٹی ٹیٹی بیٹی سے تانونی مشیروں کا خیال ہے کہاں طرح کے کیوٹی ٹیٹی ڈیٹر ڈیٹر (LDs) کے دواع کے لیے مناسب بنیاد موجود ہے، اس لئے بیٹن نے منسلک مالیاتی گوشوار سے میں کوئی پروژن نہیں رکھی۔ مزید یہ کہ فیڈ رل بورڈ آف ریو نیو (ایف بی آر) کی طرف سے اٹھائے گئے کیلڑ گئی ڈیٹا ٹاٹر کی ناٹر ہے متعلق معاطیے پرجیسا کہنوٹ (iii) یہ 12.1 میں مالی بیانات میں تفصیل دی گئی ہے، ہم رپورٹ کرتے ہیں کہ معاملہ سے بنیاد موجود ہے، اس لئے کمپنی نے نسلک مالیاتی گوشوار سے میں کوئی پروژن نہیں رکھی۔ کہ میں معاملہ سے کہ چونکہ اس کیس کے دفاع کیلئے مناسب بنیاد موجود ہے، اس لئے کمپنی نے نسلک مالیاتی گوشوار سے میں کوئی پروژن نہیں رکھی۔ مزید سیکن کی موجہ سے اٹھا کیا جیسا کہنوٹ (iv) یہ 12.1 میں ان مالیاتی بیانات کی تفصیل ہے۔ سال کے اختتام کے بعد کمشنران لینڈ ریو نیو('Appeals') نے کیس کا فیصلہ سناتے ہوئے 184 ملین روپے کی طلب سے 153 ملین روپے کا مطالبہ حذف کر دیا ہے جبکہ بنا 31 میں مطالبہ کوئیس۔

ڈیوڈ نڈز کی ادائیگی

رواں مالی سال کے دوران بورڈ آف ڈائر کیٹرزنے تین عبوری ڈیوڈ نڈز کی منظوری دی ہے جو پہلے ہی ہے 40 ستبر 2023، %55 نومبر 2023اور %50 مُن 2024 میں ادا کر دیئے گئے ہیں جو مالی سال 24-2023 کے لئے کل ملاکر %145 بنتا ہے۔

آپریشنز

ہم رپورٹ کرتے ہیں کہ زیر بحث مالی سال کے دوران بجلی کی ترمیل پچھلے مالی سال کے مقابلے میں زیادہ تھی۔ اس لئے پاور کمپلیکس نے 19.06 استعدادی محرک کے طور پر کام کر کے 207,615 میں دوران تین MWHs بجلی فراہم کی جبکہ پچھلے سال 30.30 فیصد کی استعداد کے ساتھ 39,160 MWHs بجلی فراہم کی ۔ مزید بران زینور مالی سال 24-2023 کی شیرُ ولڈمینی نینس کے دوران تین انجن مجرمینی نینس پروگرام کے تحت اوور ہال کیا گیا۔ تمام شیرُ ولڈ اورانشیڈ ولڈمینی نینس ہماری اپنی ٹیم نے مقررہ طریقہ وکاراور بجٹ کے مطابق کا میابی کے ساتھ کی گئی ہے۔ ہمیں میں بیتا تے ہوئے خوتی محسوس ہورہ ہی ہے کہ تمام انجن اور معاون آلات محفوظ اور قابل مجروسی آبر پیشر کے لیے بالکل ٹھیک حالت میں ہیں۔

ہمیں یہ بتاتے ہوئے بھی خوشی ہے کہ ہم نے واپڈا کی طرف ہے 07 جون2024 کو لیے جانے والے (ADC) Annual Dependable Capacity Test محرف ہے 07 جون2024 کو لیے جانے والے اللہ استعداد ہے کہیں زیادہ ہے۔ المحمد للہ ہم کامل یقین کے ساتھ میہ بتارہ ہیں کہ کیا جونگ معاہداتی استعداد ہے کہیں زیادہ ہے۔ المحمد للہ ہم کامل یقین کے ساتھ میہ بتارہ ہیں کہ کار ردگ کے 27 سال مکمل کرنے کے باوجود یا ور پلانٹ بہترین حالت میں ہے۔ بورڈ آف ڈائر کیکٹرز مینجنٹ اور ملاز مین کی انتقل محنت کو سراہتا ہے جس کی بدولت بینمایاں کامیابی حاصل ہوئی

رسك ينجمينيط

رسک منجمنٹ، بورڈ کے منظور شدہ اصولوں اور پالیسیوں کے تحت فنانس ڈیپارٹمنٹ کرتا ہے۔ بورڈ مجموعی طور پررسک منجمنٹ کے لیے اصول مہیا کرتا ہے، نیز مخصوص شعبوں جیسے کہ غیر ملکی زرمبادلہ کا رسک، شرح سود کارسک، کریڈٹ رسک اوراضافی لیکویڈیٹی کی سرمایہ کاری کے لیے پالیسیاں فراہم کرتا ہے۔ رسک منجمنٹ کے اصول ان خطرات کی نشاندہی اور تجزیہ کرنے کے لیے تیار ہیں جن کو کمپنی کی سرگرمیوں میں سامنے لاکر مناسب کنٹرول میکانزم قائم کرتی ہے۔ رسک منجمنٹ کے اصولوں اور لاگوہونے والے عمل کا با قاعدگی ہے جائزہ لیا جاتا ہے، مناسب خیال رکھا جاتا ہے اور شعبے اور کمپنی کی سرگرمیوں میں تبدیلی کی جاتی ہے۔ حتمی ہونے موجودہ ٹرینگ منجمنٹ گائیڈ لائمز اور خطرات کے بارے میں شعوری نظر نظر کی بنیاد پر کنٹرول تیار کرنا ہے۔

آيريشنلخطرات

مینجنٹ نے آپریشنل خطرات کی شناخت کے لئے ایک کممل اور مربوط طریقہ کاروضع کیا ہے۔ پلانٹ پر کسی بھی قتم کے خطرے کی شناخت کرنے اور غیر متوقع خطرے کے وقوع پذیر ہونے کو کم کرنے کے لئے ضروری حفاظتی اقد امات کرنامکمل طور پرکوالٹی اور EHS فنکشن کی ذمہ داری ہے۔ معیاری آپریشنل طریقہ کار ہنگا کی منصوبے بین الاقوامی معیار کے مطابق ہیں پلانٹ پر استعمال ہونے والے تمام آپریشنل طریقہ کار میں طریقہ کار کی بھتے کڑی مخت اور پر کیٹش ہے اور پلانٹ کے آپریشنز کو بہتر اور محفوظ بنانے کے لئے بروئے کار بین

مالياتى خطرات

سکینی کے مالیاتی خطرات کے انتظام کو کمپنی کے مالیاتی حسابات کے نوٹ نمبر 34 میں واضع کردیا گیاہے۔

كرييُّەك رينْنگ

سمینی کی کریڈٹ ریٹنگ جیسا کہ پاکستان کریڈٹ ریٹنگ ایجنس(PACRA) نے سمینی کی طویل المدت entity و میٹنگن جیسا کہ پاکستان کریڈٹ ریٹنگ ایجنس(PACRA) نے سمینی کی طویل المدت اور قلیل المدت entity ریٹنگن جیسے المرت بیس المرت علی بیس المرت بیس المرت بیس مستقبل المرت بیس میٹنگن کی طرف اشارہ کرتی ہیں مستقبل قریب میں مرت کے برابرخطر سے دوجارہوتی نظرمیس آتی۔

پەرىينگىزىمىنى كےمضبوط فائنانشل پروفائل كىء كاى كرتى ہیں۔ پەرىينگىزىمىنى كےاندرآ پریشنزا بیڈمینٹی نینس(O&M) سرگرمیوں كے کامیابا نظام کااعتراف اورفنی اعتبار سےمضبوط انتظام، شکم مسٹم اور کنٹرولز اور کمپنی کےطاقت ورا نظامی ڈھانچے كى عكاسى كرتى ہیں۔

كودْ آف كار پوريٺ گورننس كي تغيل ميں اشيمنشس

ڈائر کیٹرزبیان کرتے ہیں کہ:

- 🖈 فائنانشل شیمنش، جو کمپنی کی انتظامید کی طرف سے تیار کیے گئے ہیں،اس کے حالات،آپریشنز کے نتائج، کیش فلوز،اورا یکوئن میں تبدیلیوں کی بیچائی کے ساتھ و کاسی کرتے ہیں۔
 - 🖈 کمپنی کے جسابات کو کھا توں میں مناسب طریقے سے درج کیا گیا ہے۔
 - 🖈 فائنانش التیمنش کی تیاری میں اکاؤنٹنگ کی مناسب پالیسیوں کامسلسل اطلاق کیا گیاہے اور اکاؤنٹنگ کے تنمینوں کی بنیاد مناسب اور معقول فیصلوں پر ہے۔

- 🖈 فائنانش الميمنش كى تيارى ميں فائنانش رپورننگ كے بين الاقوامى معيارات، جيسے كە پاكستان ميں قابل اطلاق ہيں كى پابندى كى گئى ہے
 - 🖈 داخلی کنٹرول کے نظام کوموثر طریقے سے نافذ کیا گیااوراس پرنظرر کھی گئی ہے۔
 - کے ایک کی آگے بڑھنے کی قابلیت کے بارے میں کوئی شہبیں ہے۔
 - 🖈 پچھلے چھ سال کا آپریٹنگ اور فائنانشل ڈیٹااس رپورٹ کے ساتھ نسلک ہے۔
- 🖈 زیرجائزه مالی سال کے دوران بورڈ آف ڈائز بکٹرز اورآ ڈٹ ممیٹی کے سات اجلاس ہوئے اور سال 24-2023 کے دوران بورڈ پر ہنے والے ڈائز بکٹرز کے نام اور حاضری درج ذیل ہے:

ىرى	حاف		حاضري	
آ ڈٹ کمیٹی آ	بورڈ	ڈائز یکٹرکانام	بورڈ	ڈائر یکٹر کانام
6/6	6/6	جناب سيد منظر ^{حس} ن	6/6	جناب شيم سهگل
6/6	6/6	جناب محمرغمر فاروق	6/6	جناب محمدزید بوسف سهگل
6/6	6/6	محتر مهصدف كاشف	6/6	جناب محمد مُرادسهگل
			6/6	جناب فيصل رياض

- 🛣 زرغور مالی سالی کے دوران ایج آراورمشاہر ہمیٹی کا ایک اجلاس ہوجس میں جناب مجمرزید یوسف سہگل، جناب سیدمنظرحسن اور جناب فیصل ریاض شریک ہوئے۔
 - 🖈 رواں مالی سال کے دوران ڈائز کیٹر نے کمپنی کے 37,000 شیئر ز کیٹر ٹیڈنگ کی ۔اسکے علاوہ سیانسر ز اور ڈائز کیٹر زاورا گیز کیٹوز شیئر ز کی کوئی ٹرانز کشن نہیں کی ۔
- - 🛪 بورڈ نے آ ڈٹ ممیٹی قائم کی ہے۔ یہ تین نان ایگزیکٹوڈ ائر یکٹرز پرمشتمل ہے۔غیر جانبدارڈ ائر یکٹراس ممیٹی کا چیئر مین ہے۔
- ☆ بورڈ نے، جیسا کہ کمپنی کے اندرشیئرز کی خرید وفروخت کے بارے میں اطلاع دینے کے لیے CCG کا نقاضا ہے، یہ تشریح کی ہے کہ لفظ "ا گیزیکٹو" کا مطلب CEO, COO ہ ,CFO ہیڈآ ف انٹرٹلآ ڈٹ، کمپنی سیکرٹری،اور کمپنی کے مینچر زاشعبہ جاتی سر براہ ہوں گےخواہ انٹیس کسی بھی نام سے پکارا جائے۔

کار پوریٹ ساجی ذمہداریاں (CSR)

کوہ نورانر بی کمیٹٹر پاکتان کے کارپوریٹ ممبر کی حثیت اپنی معاشر تی ذمہ داریاں پوری کرنے پر یقین رکھتا ہے اورمعاشرے کے ایک معاون ممبر کے طور پر کام کررہا ہے۔کوہ نورانر بی اپنی سابی ذمہ داریوں کو اس انداز سے پوراکرتا ہے جواسکی ملحقہ کمیوٹی پر مثبت اثرات مرتب کرتا ہے۔علاج معالج کی سہولت اورتعلیم جمارے CSR پروگرام کا اہم حصہ ہے۔

a) طبی سہولت

کوہنورانر جی ساجی طور پر باخبراور ذمہ دار کمپنی کے طور پراپنے CSR پروگرام کے تحت کے آس پاس کے علاقے کے مستحق لوگوں کو مفت علاج محالیجے کی سہولت فراہم کر رہی ہے۔کوالیفائیڈ ڈاکٹر اوراشاف پرمشتل ایک باصلاحیت میڈیکلٹیم پورے خلوص کے ساتھ مریضوں کی خدمت کر رہی ہے۔رواں مالی سال 23-2022 کے دوران 7.75 ملین روپے سے 8,126 مستحق مریضوں کا علاج معالج کیا گیا

b) تعلیمی سہولت

آپ کی کمپنی کی مینجنٹ ایک اور CSR پروگرام کے تحت قر ببی آبادی کے مستحق بچول کومف تعلیم فراہم کررہی ہے اوران طرح تعلیم کے ذریعے معاشر ہے کی ترقی میں اپنا کر دارا داکررہی ہے۔ اس شمن میں ہم آپ کوآگاہ کرنا چاہیں گے کہاس وقت 63 طلباء کوسکول کی سطح پتعلیم کی سہولت فراہم کی جارہی ہے۔ ابتدائی طلباء کے پانچ نچ کھائی سکول کا امتحان اور دونچ ہائی سکنڈری سکول کا امتحان پاس کر پچکے ہیں۔ کوہ نوراز بی کمیونئی کی تعلیم کے لئے اپنے تعاون کے ذریعے گردونواح کی آبادی کی بہتری کے لئے مسلسل اپنے فلاح و بہبود کے کام کو بڑھارہی ہے۔ کمپنی نے سال کے دوران تعلیمی سہولت کی مد میں 5.50 ملین رویے خرج کیے۔

ماحول براثرات

ہم خام مال کی خریداری سے لے کربچلی کی پیداوار تک اپنے ماحولیاتی اثرات کوکم کرنے کے لئے احتیاط سے کام کرتے ہیں۔ ہمارے ماحولیاتی اسٹیورشپ اقدامات ماحول کی حفاظت کرتے اور بہتر بناتے ہیں، اخراجات کوکم کرتے ہیں اور قدرتی وسائل کومئوژ طریقے سے بروئے کارلاتے ہیں۔ ہماری ماحولیاتی پالیسی مندرجہ ذیل مقاصد کو حاصل کرتی ہے:

ڈائر یکٹرزربورٹ

ہماری کاروباری سرگرمیوں اور مصنوعات کی کارکردگی کوبہتر بنانا

۔ویسٹ کو کم کر کے ماحولیاتی آلودگی سے بحانا

ية انائي اورقدرتي وسائل كومئوثر انداز سے استعال كرنا

ہم ان تینوں تر جیجات کی باہمی وابستگی کی نوعیت کوتسلیم کرتے ہیں۔ایک علاقے میں ہمارا کام دوسروں کوغیر ضروری طور پرمتاثر کرتا ہے لہذا کو ونور انرجی نے پیقینی بنانے کے لئے ایک جامع نظام تیار کیا ہے تا کہ تحفظ ماحولیات ہماری منصوبہ بندی اور کاموں میں مکمل طور پرم بوط ہو۔ہم آب وہواہے وابستہ چیلنجوں اورخطرات کی نشاندہی کرنے اوران کو کم کرنے کی کوشش کرتے ہیں جو ہماری انتظامیہ اور پالیسیوں کوآ پریشنز 🕻 وجہ سے لاحق ہیں۔اپنے کاموں میں ماحولیاتی آلود گی کوم کرنا کو دنورانر جی کی حکمت عملی کا بنیا دی حصہ ہے۔ہم اس بات کویقنی بناتے ہوئے ماحول کوا بنی معاشرتی ذمہ داری تبجھ کراپنا کام کرتے ہیں۔ ہمارے ماحولیاتی اثرات ایک دوسرے سے بُو ہے ہوئے ہیں اورا نکنظم نِسق کے لئے ہماراطریقہ کاربھی مربوط ہونا جاہے۔ ہم نے حامع مینجمنیٹ اور گوننس سٹم تیار کیا ہے جو ہماری ترجیحات کی عکاسی کرتے میں اوراسے یقنی بناتے میں کی وہ ہماری روز مرہ کی منصوبہ بندی اور کا م میں مکمل طور بیشامل ہے ہمارے کمرشل آپریشنز ماحولیاتی آلودگی کو کم کرنے کو مدنظر رکھ کر بنائے گئے میں ہم کمپنی کی مہتری کو نظرر کھتے ہوئے بہترین منتقبل کے لئے کام کرتے ہیں۔ ہماری ماحول بھت اور دھاظت کی حکمت عملی کوہ نورانر جی کے ماحول بھت اور دھاظت کو آگے بڑھانے کاعہد کرتی ہے:

کام کے لئے ابیاماحول مہاکرنا جوملاز مین کی صحت کا خیال اور حادثے سے بحاؤ کو مدنظر رکھے

۔ اپنے آپریشنز کی استعداد اورا ﷺ کام کو بہتر بنانے کے لئے ،گرین ہاؤس گیسوں کے اخراج ، یانی کے استعال اور فضلہ کو کم سے کم کر کے اپنے قدرتی وسائل کی حفاظت کرنا ۔ قابل اطلاق نقاضوں کی تغیل کو برقر ارر کھنے کےعلاوہ کاروبار کے تمام پہلوؤں میں EHS کےطریقوں کومضبوط بنا کر جاری رکھنا

سمپنی کااندرونی نظام کنٹرول

ا نتظامیہ نے کام کےمقاصد کوحاصل کرنے کو بیٹی بنانے کے لئے تمام اندرونی کنٹرول کی یالیسیوں کوا نیایا ہے۔ جہاں عملی طور پراس کے کاروبار کےمنظم اورمئوثر انداز میں انتظامی یالیسیوں کی تعمیل ،ا ثاثوں کی حفاظت، دھو کہ دبی او غلطی کا پید لگانے سمیت، اکاؤنٹنگ ریکارڈ کی درشگی اورمکمل، قابل اعتماد مالیاتی معلومات کی بروقت تیاری ہے

آڈیٹرز

کمپنی کےموجودہ قانونی آ ڈیٹرزمیسرزا بےابیف فرگون اینڈ کمپنی چارٹرڈا کاؤشینٹس ریٹائز ہورہ ہیں،انھوں نےمشتق ہونے کےنا طےخودکودوبارہ تقررکے لیے پیش کیا ہے۔ کمپنی کی آ ڈے کمپنی اور بورڈ آف ڈائر کیٹرز نے شیئر ہولڈرز کے سالاندا جلاس عام میں ان کے تقرر کی منظوری دے دی ہے۔

شيئر ہولڈنگ کا پیٹرن

اشیٹنٹ آف پٹین آف شیئر ہولڈنگ اوراضافی معلومات،جبیبا کہ 30 جون 2024 کوتھیں،اس سالا ندرپورٹ کے ساتھ منسلک ہیں۔

بورڈ، گران قدر شیئر ہولڈرز ہی پی پی اے، پی پی آئی بی، مالیاتی اداروں، Wartsila ، پاکستان اسٹیٹ آئل اور دوسرے کاروباری ساتھیوں کی مسلسل حمایت، اور کمپنی بران کے اعتراد کا اعتراف اور تعریف کرتا ہے جس سے کمپنی کوقوم کی خدمت کرنے میں مددلی ۔ پاور پلانٹ کے تمام شعبول میں اعلٰی در جے کی کارکرد گی کوفر وغ دینے کے لئے جدیداور حوصلدافزا کام کی فضا کے قیام کے لئے مینجنٹ کی تعریف کرتے ہیں۔اورہم تمام ایگزیکٹوز اورایمپلائیز کی انتقک محنت،خلوص اورکگن کے بھی شکر گزار ہیں کہ اُنھوں نے پلانٹ کے آپریشنز کومحفوظ اوربقینی بنایا اورہمیں یقین ہے کہ آئندہ مستقبل میں بھی وفا داری کا مید جذبه برقراررہےگا۔

25 ستمبر 2024

HUMAN RESOURCE MANAGEMENT

A hardworking and motivated human resource has always been a key to success of a company. The Human Resource (HR) function at Kohinoor Energy Limited is one of the key functions at the Company. Our HR policies provide transparency and drive our employees that how we are translating our strategic priorities into actions. It sets examples that what we achieved in the past years by developing professional organizational culture, retain talent, performance based compensation, equality based culture of respect and recognitions.

Our HR function operates as a strategic partner with senior management and all departmental heads. The Key to this role has been its continued focus to keep aligned our departmental targets with Team Mission Statement (TMS) which is the ultimate vision of the management of the Company. We are sincerely grateful to all employees for their close and constructive cooperation in the year 2024 because of whom the Company operated with progress despite of the challenges. Continuing with that partnership will be the key to success in the years to come.







CORPORATE SOCIAL RESPONSIBILITY (CSR)

Kohinoor Energy Limited ("the KEL") strongly believes in discharging its responsibilities as a corporate member of Pakistan and acts as a contributory member of the society. KEL fulfills its Corporate Social Responsibilities (CSR) in a manner that positively impacts its community. The Education and the Health Care are the focus areas of KEL's CSR Plan.

1. Medical Assistance

KEL as a socially aware and responsible organization paying attention to one of the CSR programs is providing free medical assistance to the deserving people of the surrounding area of the power complex. A competent medical team comprising of qualified Doctor and its nursing staff is serving the patients with full devotion and dedication. During the FY 2023-24 total 8126 deserving patients have been provided with medical care at a cost of Rs. 7.75 million.





2. Educational Patronage

The Company is contributing to its second CSR program by providing free education to the deserving children of the adjacent community of power complex. We feel pleasure to report that during the corresponding financial year 2023-24, total 63 students are being provided with education, of which the earliest 05 batches of students have passed out secondary school certificate and 02 batches of students have passed out high secondary school certificate. KEL has consistently been extending its generosity towards the improvement of surrounding community through contribution in support for education of the society and, during the year, Rs. 3.59 million have been spent on account of education program of CSR.

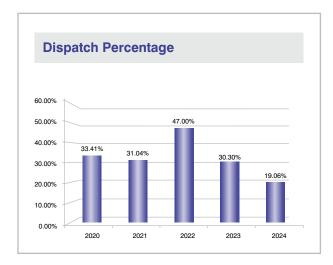


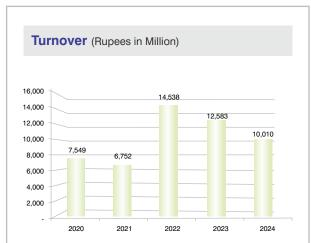


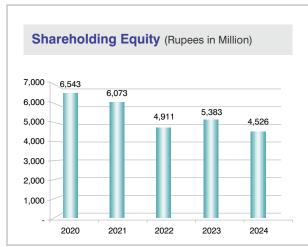
FINANCIAL DATA

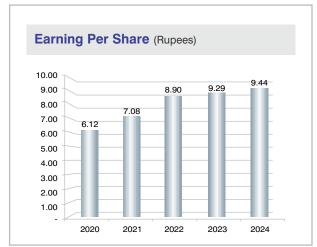
	2023-2024	2022-2023	2021-2022	2020-2021	2019-2020	2018-2019
DISPATCH LEVEL (%)	19.06%	30.30%	47.00%	31.04%	33.41%	35.67%
DISPATCH (MWH)	207,615	329,160	515,812	337,122	363,856	387,435
	•	•	•	•	•	,
REVENUE (Rs. 000)						
ENERGY FEE	7,218,642	10,131,116	12,731,175	4,635,701	5,020,777	5,592,339
CAPACITY FEE	2,446,893	1,966,432	1,631,827	1,752,832	1,623,874	1,328,564
INTEREST ON DELAYED PAYMENT	344,358	485,589	175,308	363,797	904,131	583,835
TOTAL REVENUE	10,009,893	12,583,137	14,538,310	6,752,330	7,548,782	7,504,738
COST OF SALES	7,711,987	10,194,769	12,562,948	4,983,277	5,391,882	5,946,315
GROSS PROFIT	2,297,906	2,388,368	1,975,362	1,769,053	2,156,900	1,558,423
PROFITABILITY (Rs. 000)						
PROFIT/(LOSS) BEFORE TAX	1,602,502	1,575,006	1,509,580	1,202,984	1,036,752	551,592
PROVISION FOR INCOME TAX	2,004	1,539	2,200	3,563	94	115
PROFIT/(LOSS) AFTER TAX	1,600,498	1,573,467	1,507,380	1,199,421	1,036,658	551,477
OTHER COMPREHENSIVE INCOME / (LOSS)		-	-	25,273	(25,774)	(0.402)
OTHER COMPREHENSIVE INCOME / (LOSS)	-	-	-	25,273	(25,774)	(8,483)
FINANCIAL POSITION (Rs. 000)						
NON CURRENT ASSETS	2,385,366	2,365,972	2,693,734	2,845,589	3.219.285	3.549.660
CURRENT ASSETS	5,346,386	4,768,597	6,916,673	7,367,352	9,156,796	7,974,127
LESS CURRENT LIABILITIES	3,205,311	1,751,477	4,699,301	4,111,682	5,833,490	5,653,163
NET WORKING CAPITAL	2,141,075	3,017,120	2,217,372	3,255,670	3,323,306	2,320,964
CAPITAL EMPLOYED	4,526,441	5,383,092	4,911,106	6,101,259	6,542,591	5,870,624
LESS LONG TERM LOANS	,,,,,,,,,,,,,,,,,,,,,,,,,,,,,,,,,,,,,,,	-,,	1,0 1 1,1 2 2	28,560	-,- :=, :	-,
SHARE HOLDERS EQUITY	4,526,441	5,383,092	4,911,106	6,072,699	6,542,591	5,870,624
•						
REPRESENTED BY (Rs. 000)						
SHARE CAPITAL	1,694,586	1,694,586	1,694,586	1,694,586	1,694,586	1,694,586
SHARE PREMIUM						
BONUS SHARES						
UNAPPROPRIATED PROFIT BEFORE APPROPRIATION	5,289,004	4,789,987	5,885,493	6,072,699	5,186,922	4,853,871
APPROPRIATION / DIVIDENDS	2,457,149	1,101,481	2,668,973	1,694,586	338,917	677,833
EFFECT OF RETROSPECTIVE CHANGE IN						
ACCOUNTING POLICY	0.004.055	0 000 500	0.040.500	4.070.440	4 0 4 0 0 0 5	4.470.000
UNAPPROPRIATED PROFIT BROUGHT FORWARD	2,831,855 4,526,441	3,688,506 5,383,092	3,216,520 4.911.106	4,378,113 6,072,699	4,848,005 6,542,591	4,176,038 5,870,624
	4,526,441	5,363,092	4,911,106	6,072,699	6,542,591	5,670,624
SHARE PRICES AS ON JUNE 30,	40.71	30.75	38.30	36.00	34.98	36.00
EARNING PER SHARE	9.44	9.29	8.90	7.08	6.12	3.25
EARTH OF ET STATE	0.11	0.20	0.00	7.00	0.12	0.20
RATIOS:						
RETURN ON ASSETS	20.70%	22.05%	15.68%	11.74%	8.38%	4.79%
PRICE EARNING RATIO	4.31	3.31	4.30	5.08	5.72	11.08
BREAK UP VALUE PER SHARE OF Rs. 10 EACH	26.71	31.77	28.98	35.84	38.61	34.64
CURRENT RATIO	1.67	2.72	1.47	1.79	1.57	1.41
NET PROFIT/(LOSS) TO SALES (%AGE)	15.99%	12.50%	10.37%	17.76%	13.73%	7.35%
DPS	14.50	6.50	15.75	10.00	2.00	4.00

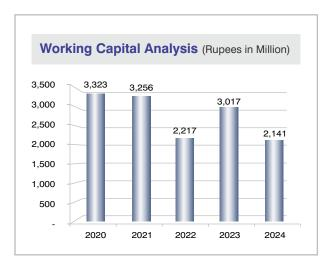
PERFORMANCE OVERVIEW

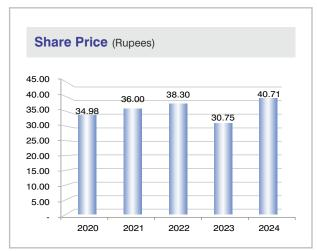












STATEMENT OF COMPLIANCE

With Listed Companies (Code of Corporate Governance) Regulations, 2019 (CCG) For the Year Ended June 30, 2024

The company has complied with the requirements of the Regulations in the following manner:

1. The total number of directors are 07 as per the following:

a. Male: 06 (Six) b. Female: 01 (One)

2. The composition of board is as follows:

Executive Directors	Non-Executive Directors
Mr. Muhammad Zeid Yousaf Saigol Mr. Muhammad Murad Saigol	Mr. M. Naseem Saigol Syed Manzar Hassan
Independent Director	Female Director

- 3. The directors have confirmed that none of them is serving as a director on more than seven listed companies, including this company.
- 4. The company has prepared a Code of Conduct and has ensured that appropriate steps have been taken to disseminate it throughout the company along with its supporting policies and procedures.
- 5. The board has developed a vision/mission statement, overall corporate strategy and significant policies of the company. The Board has ensured that complete record of particulars of significant policies along with their date of approval or updating is maintained by the Company.
- 6. All the powers of the board have been duly exercised and decisions on relevant matters have been taken by board/shareholders as empowered by the relevant provisions of the Act and these Regulations;
- 7. The meetings of the board were presided over by the Chairman and, in his absence, by a director elected by the board for this purpose. The board has complied with the requirements of Act and the Regulations with respect to frequency, recording and circulating minutes of meeting of the board.
- 8. The board of directors have a formal policy and transparent procedures for remuneration of directors in accordance with the Act and these Regulations;
- 9. In terms of the requirement of the clause 19 of the CCG Regulations, we confirm that Six directors have completed the Directors Training Program (DTP) and one director is exempt from the DTP.
- 10. The board has approved appointment of Chief Financial Officer, Company Secretary and Head of Internal Audit, including their remuneration and terms and conditions of employment and complied with relevant requirements of the Regulations.
- 11. Chief Financial Officer and Chief Executive Officer duly endorsed the financial statements before approval of the board;
- 12. The board has formed committees comprising of members given below:

Audit Committee

- Mr. Muhammad Omer Farooq
 Chairman Independent Director
- 2. Syed Manzar Hassan
- 3. Ms. Sadaf Kashif

HR and Remuneration Committee

- Mr. Faisal Riaz
 Chairman Independent Director
- 2. Mr. Muhammad Zeid Yousuf Saigol
- 3. Syed Manzar Hassan
- 13. The terms of reference of the aforesaid committees have been formed, documented and advised to the committee for compliance.
- 14. The frequency of meetings (quarterly/half yearly/yearly) of the committee were as per following:
 - a) Audit Committee: Six meetings during the Financial Year 2023-2024
 - b) HR and Remuneration Committee: One meeting during the Financial Year 2023-2024
- 15. The board has set up an effective Internal Audit function which is considered suitably qualified and experienced for the purpose and are conversant with the policies and procedures of the Company;
- 16. The statutory auditors of the company have confirmed that they have been given a satisfactory rating under the Quality Control Review program of the Institute of Chartered Accountants of Pakistan and registered with Audit Oversight Board of Pakistan, that they and all their partners are in compliance with International Federation of Accountants (IFAC) guidelines on code of ethics as adopted by the Institute of Chartered Accountants of Pakistan and that they and the partners of the firm involved in the audit are not a close relative (spouse, parent, dependent and non-dependent children) of the Chief Executive Officer, Chief Financial Officer, Head of Internal Audit, Company Secretary or Director of the Company;
- 17. The statutory auditors or the persons associated with them have not been appointed to provide other services except in accordance with the Act, these regulations or any other regulatory requirement and the auditors have confirmed that they have observed IFAC guidelines in this regard;
- 18. We confirm that all other requirements of the Regulations 3, 6, 7, 8, 27,32, 33 and 36 of the Regulations have been complied with.
- 19. Explanation for non-compliance with requirements, other than regulations 3, 6, 7, 8, 27, 32, 33 and 36 are appended below.

For the behalf of the Board

Lahore: September 25, 2024 Syed Manzar Hassan Director M. Zeid Yousuf Saigol
Chief Executive/Direcor

EXPLANATION FOR NON-COMPLIANCE OF NON-MANDATORY

Requirements of the Code of Corporate Governance, 2019 ("CCG")

Sr. No.	Requirement	Explanation of Non-Compliance	Regulation Number
1.	Disclosure of significant policies on website The company may post key elements of its significant policies, brief synopsis of reference of the Board Committees on its website and key elements of the directors' remuneration policy	The requirement to disclose significant policies on the website is non-mandatory in regulation No. 35(1), and thus the Company has uploaded limited information in this respect on its website. The Company is, however, considering placing key elements and synopsis of other policies on its website.	35
2.	The Board constitute the anti- harassment policy to safeguard the rights and well-being of employees.	Currently, the Board has not constituted an anti-harassment policy and the functions are being performed by the Human Resource department according to the company's Grievance Policy. However an anti-harassment policy will be formalized and approved by the Board in due course.	10
3.	As per CCG 2019 "10A Role of the Board and its members to address Sustainability Risks and Opportunities.	The board will take appropriate measures to proactively understand and address the principal as well as emerging sustainability risks and opportunities relevant to the company and its business, including climate-related risks and opportunities, assess their potential financial and operational impacts and implement strategies for management and mitigation thereof	10

INDEPENDENT AUDITORS' REVIEW REPORT

TO THE MEMBERS OF KOHINOOR ENERGY LIMITED

REVIEW REPORT ON THE STATEMENT OF COMPLIANCE CONTAINED IN LISTED COMPANIES (CODE OF CORPORATE GOVERNANCE) REGULATIONS, 2019

We have reviewed the enclosed Statement of Compliance with the Listed Companies (Code of Corporate Governance) Regulations, 2019 (the Regulations) prepared by the Board of Directors of Kohinoor Energy Limited (the Company) for the year ended June 30, 2024 in accordance with the requirements of regulation 36 of the Regulations.

The responsibility for compliance with the Regulations is that of the Board of Directors of the Company. Our responsibility is to review whether the Statement of Compliance reflects the status of the Company's compliance with the provisions of the Regulations and report if it does not and to highlight any non-compliance with the requirements of the Regulations. A review is limited primarily to inquiries of the Company's personnel and review of various documents prepared by the Company to comply with the Regulations.

As a part of our audit of the financial statements we are required to obtain an understanding of the accounting and internal control systems sufficient to plan the audit and develop an effective audit approach. We are not required to consider whether the Board of Directors' statement on internal control covers all risks and controls or to form an opinion on the effectiveness of such internal controls, the Company's corporate governance procedures and risks.

The Regulations require the Company to place before the Audit Committee, and upon recommendation of the Audit Committee, place before the Board of Directors for their review and approval, its related party transactions. We are only required and have ensured compliance of this requirement to the extent of the approval of the related party transactions by the Board of Directors upon recommendation of the Audit Committee.

Based on our review, nothing has come to our attention which causes us to believe that the Statement of Compliance does not appropriately reflect the Company's compliance, in all material respects, with the requirements contained in the Regulations as applicable to the Company for the year ended June 30, 2024.

A.F. Ferguson & Co. Chartered Accountants

Lahore

Date: October 3, 2024

UDIN: CR202410118a87cFLMKS





INDEPENDENT AUDITORS' REPORT

TO THE MEMBERS OF KOHINOOR ENERGY LIMITED REPORT ON THE AUDIT OF THE FINANCIAL STATEMENTS

Opinion

We have audited the annexed financial statements of Kohinoor Energy Limited (the Company), which comprise the statement of financial position as at June 30, 2024, and the statement of profit or loss and other comprehensive income, the statement of changes in equity, the statement of cash flows for the year then ended, and notes to the financial statements, including material accounting policy information and other explanatory information, and we state that we have obtained all the information and explanations which, to the best of our knowledge and belief, were necessary for the purposes of the audit.

In our opinion and to the best of our information and according to the explanations given to us, the statement of financial position, the statement of profit or loss and other comprehensive income, the statement of changes in equity and the statement of cash flows together with the notes forming part thereof conform with the accounting and reporting standards as applicable in Pakistan and give the information required by the Companies Act, 2017 (XIX of 2017), in the manner so required and respectively give a true and fair view of the state of the Company's affairs as at June 30, 2024 and of the profit and other comprehensive income, the changes in equity and its cash flows for the year then ended.

Basis for Opinion

We conducted our audit in accordance with International Standards on Auditing (ISAs) as applicable in Pakistan. Our responsibilities under those standards are further described in the Auditor's Responsibilities for the Audit of the Financial Statements section of our report. We are independent of the Company in accordance with the International Ethics Standards Board for Accountants' Code of Ethics for Professional Accountants' as adopted by the Institute of Chartered Accountants of Pakistan (the Code) and we have fulfilled our other ethical responsibilities in accordance with the Code. We believe that the audit evidence we have obtained is sufficient and appropriate to provide a basis for our opinion.

Emphasis of matter

We draw attention to notes 12.1 (i) and (ii) to the financial statements, which describe the uncertainties regarding the outcome of certain claims by Central Power Purchasing Agency ("CPPA-G") which have been disputed by the Company. Our opinion is not qualified in respect of this matter.

Key Audit Matters

Key audit matters are those matters that, in our professional judgment, were of most significance in our audit of the financial statements of the current period. These matters were addressed in the context of our audit of the financial statements as a whole, and in forming our opinion thereon, and we do not provide a separate opinion on these matters.

We have determined that there are no key audit matters to communicate in our report.

Information Other than the Financial Statements and Auditor's Report Thereon

Management is responsible for the other information. The other information comprises the information included in the annual report, but does not include the financial statements and our auditors' report thereon.

Our opinion on the financial statements does not cover the other information and we do not express any form of assurance conclusion thereon.

In connection with our audit of the financial statements, our responsibility is to read the other information and, in doing so, consider whether the other information is materially inconsistent with the financial statements or our knowledge obtained in the audit or otherwise appears to be materially misstated. If, based on the work we have performed, we conclude that there is a material misstatement of this other information, we are required to report that fact. We have nothing to report in this regard.

Responsibilities of Management and Board of Directors for the Financial Statements

Management is responsible for the preparation and fair presentation of the financial statements in accordance with the accounting and reporting standards as applicable in Pakistan and the requirements of Companies Act, 2017 (XIX of 2017) and for such internal control as management determines is necessary to enable the preparation of financial statements that are free from material misstatement, whether due to fraud or error.

In preparing the financial statements, management is responsible for assessing the Company's ability to continue as a going concern, disclosing, as applicable, matters related to going concern and using the going concern basis of accounting unless management either intends to liquidate the Company or to cease operations, or has no realistic alternative but to do so.

Board of directors are responsible for overseeing the Company's financial reporting process.

Auditor's Responsibilities for the Audit of the Financial Statements

Our objectives are to obtain reasonable assurance about whether the financial statements as a whole are free from material misstatement, whether due to fraud or error, and to issue an auditor's report that includes our opinion. Reasonable assurance is a high level of assurance, but is not a guarantee that an audit conducted in accordance with ISAs as applicable in Pakistan will always detect a material misstatement when it exists. Misstatements can arise from fraud or error and are considered material if, individually or in the aggregate, they could reasonably be expected to influence the economic decisions of users taken on the basis of these financial statements.

As part of an audit in accordance with ISAs as applicable in Pakistan, we exercise professional judgment and maintain professional skepticism throughout the audit. We also:

- Identify and assess the risks of material misstatement of the financial statements, whether due to fraud or
 error, design and perform audit procedures responsive to those risks, and obtain audit evidence that is
 sufficient and appropriate to provide a basis for our opinion. The risk of not detecting a material
 misstatement resulting from fraud is higher than for one resulting from error, as fraud may involve
 collusion, forgery, intentional omissions, misrepresentations, or the override of internal control.
- Obtain an understanding of internal control relevant to the audit in order to design audit procedures that
 are appropriate in the circumstances, but not for the purpose of expressing an opinion on the
 effectiveness of the Company's internal control.
- Evaluate the appropriateness of accounting policies used and the reasonableness of accounting estimates and related disclosures made by management.
- Conclude on the appropriateness of management's use of the going concern basis of accounting and, based on the audit evidence obtained, whether a material uncertainty exists related to events or conditions that may cast significant doubt on the Company's ability to continue as a going concern. If we conclude that a material uncertainty exists, we are required to draw attention in our auditor's report to the related disclosures in the financial statements or, if such disclosures are inadequate, to modify our opinion. Our conclusions are based on the audit evidence obtained up to the date of our auditor's report. However, future events or conditions may cause the Company to cease to continue as a going concern.
- Evaluate the overall presentation, structure and content of the financial statements, including the disclosures, and whether the financial statements represent the underlying transactions and events in a manner that achieves fair presentation.

We communicate with the board of directors regarding, among other matters, the planned scope and timing of the audit and significant audit findings, including any significant deficiencies in internal control that we identify during our audit.

We also provide the board of directors with a statement that we have complied with relevant ethical requirements regarding independence, and to communicate with them all relationships and other matters that may reasonably be thought to bear on our independence, and where applicable, related safeguards.

From the matters communicated with the board of directors, we determine those matters that were of most significance in the audit of the financial statements of the current period and are therefore the key audit matters. We describe these matters in our auditor's report unless law or regulation precludes public disclosure about the matter or when, in extremely rare circumstances, we determine that a matter should not be communicated in our report because the adverse consequences of doing so would reasonably be expected to outweigh the public interest benefits of such communication.

Report on Other Legal and Regulatory Requirements

Based on our audit, we further report that in our opinion:

- a) proper books of account have been kept by the Company as required by the Companies Act, 2017 (XIX of 2017);
- b) the statement of financial position, the statement of profit or loss and other comprehensive income, the statement of changes in equity and the statement of cash flows together with the notes thereon have been drawn up in conformity with the Companies Act, 2017 (XIX of 2017) and are in agreement with the books of account and returns:
- c) investments made, expenditure incurred and guarantees extended during the year were for the purpose of the Company's business; and
- d) zakat deductible at source under the Zakat and Ushr Ordinance, 1980 (XVIII of 1980), was deducted by the company and deposited in the Central Zakat Fund established under section 7 of that Ordinance.

The engagement partner on the audit resulting in this independent auditor's report is Amer Raza Mir.

A. F. Ferguson & Co

Chartered Accountants

Lahore

Date:: October 3, 2024

UDIN: AR202410118e3H9myOxS

STATEMENT OF FINANCIAL POSITION

		June 30, 2024	June 30, 2023
	Note	(Rupees in thousand)	
EQUITY AND LIABILITIES			
SHARE CAPITAL AND RESERVES			
Authorized share capital 170,000,000 (June 30, 2023: 170,000,000) ordinary shares of Rs. 10 each		1,700,000	1,700,000
Issued, subscribed and paid up capital			
169,458,614 (June 30, 2023: 169,458,614) ordinary shares of Rs. 10 each Un-appropriated profit	5	1,694,586 2,831,855 4,526,441	1,694,586 3,688,506 5,383,092
NON-CURRENT LIABILITIES			
Long term finance - secured	6	-	-
Deferred grant	7	-	_
CURRENT LIABILITIES		-	-
Current portion of long term finance - secured	6	-	-
Current portion of deferred grant	7	-	-
Employee benefits	8	10,838	9,473
Short term finances - secured	9	2,476,137	998,481
Trade and other payables	10	605,016	550,831
Accrued finance cost	11	65,628	112,768
Unclaimed dividend		17,830	31,526
Provision for taxation - net		29,862	48,398
		3,205,311	1,751,477
CONTINGENCIES AND COMMITMENTS	12		
		7,731,752	7,134,569

The annexed notes 1 to 40 form an integral part of these financial statements.

Chief Financial Officer

Chief Executive Officer

AS AT JUNE 30, 2024

		June 30, 2024	June 30, 2023
	Note	(Rupees in thousand)	
ASSETS			
NON-CURRENT ASSETS			
Property, plant and equipment	13	2,382,648	2,363,748
Intangible assets	14	1,574	2,080
Long term loans, deposits and investments	15	1,144	144
		2,385,366	2,365,972
CURRENT ASSETS			
Stores, spares and loose tools	16	403,787	339,645
Stock in trade	17	569,415	984,130
Trade debts - net	18	2,853,377	2,320,379
Loans, advances, deposits, prepayments			
and other receivables	19	553,001	903,426
Short term investments		14	-
Cash and cash equivalents	20	966,792	221,017
		5,346,386	4,768,597
		7,731,752	7,134,569

Director

STATEMENT OF PROFIT OR LOSS AND OTHER COMPREHENSIVE INCOME FOR THE YEAR ENDED JUNE 30, 2024

		June 30, 2024	June 30, 2023	
	Note	(Rupees in	thousand)	
Revenue	21	10,009,893	12,583,137	
Cost of sales	22	(7,711,987)	(10,194,769)	
Gross profit		2,297,906	2,388,368	
Administrative expenses	23	(385,770)	(331,256)	
Other expenses	24	(882)	-	
Other income	25	12,004	6,866	
Operating profit		1,923,258	2,063,978	
Finance costs	26	(319,992)	(488,972)	
Profit before levy and taxation		1,603,266	1,575,006	
Levy - final tax	27	(764)	-	
Profit before taxation		1,602,502	1,575,006	
Taxation	28	(2,004)	(1,539)	
Profit for the year		1,600,498	1,573,467	
Other comprehensive income				
Items that will not be reclassified subsequently to profit or loss		-	-	
Items that may be reclassified subsequently to profit or loss		-	-	
Total other comprehensive income		-	-	
Total comprehensive income for the year		1,600,498	1,573,467	
Earnings per share - basic and diluted - (In Rupees)	37	9.44	9.29	

The annexed notes 1 to 40 form an integral part of these financial statements.

Chief Financial Officer

Chief Executive Officer

Director

STATEMENT OF CHANGES IN EQUITY

FOR THE YEAR ENDED JUNE 30, 2024

	Share Capital	Un-appropriated Profit	Total
		(Rupees in thousan	d)
Balance as at July 1, 2022	1,694,586	3,216,520	4,911,106
Transactions with owners in their capacity as owners:			
Interim dividends for the year ended June 30, 2023			
First interim dividend at the rate of Rs. 1.50 per share	-	(254,188)	(254,188)
Second interim dividend at the rate of Rs. 3.00 per share	-	(508,376)	(508,376)
Third interim dividend at the rate of Rs. 2.00 per share	-	(338,917)	(338,917)
	-	(1,101,481)	(1,101,481)
Profit for the year	-	1,573,467	1,573,467
Other comprehensive income	-	-	-
Total comprehensive income for the year	-	1,573,467	1,573,467
Balance as at June 30, 2023	1,694,586	3,688,506	5,383,092
Transactions with owners in their capacity as owners:			
Interim dividends for the year ended June 30, 2024			
First interim dividend at the rate of Rs. 4.00 per share	-	(677,834)	(677,834)
Second interim dividend at the rate of Rs. 5.50 per share	-	(932,022)	(932,022)
Third interim dividend at the rate of Rs. 5.00 per share	-	(847,293)	(847,293)
	-	(2,457,149)	(2,457,149)
Profit for the year	-	1,600,498	1,600,498
Other comprehensive income	-	-	-
Total comprehensive income for the year	-	1,600,498	1,600,498
Balance as at June 30, 2024	1,694,586	2,831,855	4,526,441
and the state of t			1,020,111

The annexed notes 1 to 40 form an integral part of these financial statements.

Chief Financial Officer

Chief Executive Officer

Director

STATEMENT OF CASH FLOWS

FOR THE YEAR ENDED JUNE 30, 2024

		2024	2023
No	ote	(Rupees in	n thousand)
Cash flows from operating activities			
Cash generated from operations 2	9	2,618,769	4,140,195
Employee benefits paid		(20,525)	(18,912)
Finance costs paid		(367,132)	(462,130)
Income tax paid		(20,540)	(6,514)
Net cash generated from operating activities		2,210,572	3,652,639
Cash flows from investing activities			
Purchase of property, plant and equipment		(486,537)	(100,698)
Profit on bank deposits received		6,911	5,306
Dividend income received		5,093	-
Purchase of short term investments		(2,214,339)	-
Proceeds from sale of short term investments		2,214,325	-
(Increase) / decrease in long term loans, deposits and investm	ents	(1,000)	210
Proceeds from disposal of operating fixed assets		3,939	6,103
Net cash used in investing activities		(471,608)	(89,079)
Cash flows from financing activities			
Repayment of long term finances		-	(28,903)
Dividend paid		(2,470,845)	(1,084,694)
Net cash used in financing activities		(2,470,845)	(1,113,597)
		(704.004)	
Net (decrease) / increase in cash and cash equivalents		(731,881)	2,449,963
Cash and cash equivalents at the beginning of the year		(777,464)	(3,227,427)
Cash and cash equivalents at the end of the year	0	(1,509,345)	(777,464)

The annexed notes 1 to 40 form an integral part of these financial statements.

Chief Financial Officer

Chief Executive Officer

Director

NOTES TO THE FINANCIAL STATEMENTS

FOR THE YEAR ENDED JUNE 30, 2024

1 Legal status and nature of business

Kohinoor Energy Limited (the 'Company') was incorporated in Pakistan on April 26, 1994 as a public limited company under the repealed Companies Ordinance, 1984 (the Ordinance) repealed with the enactment of the Companies Act, 2017 on May 30, 2017. The Company is listed on the Pakistan Stock Exchange. The principal activities of the Company are to own, operate and maintain a power plant of 124 MW capacity in Lahore and to sell the electricity produced there from to a sole customer, the Water and Power Development Authority (WAPDA) under a Power Purchase Agreement (PPA), for a term of 30 years which commenced from June 19, 1997. Subsequently, WAPDA has irrevocably transferred all of its rights, obligations and liabilities under the PPA to Central Power Purchasing Agency Guarantee Limited (CPPA-G) (Power Purchaser) thereunder via Novation Agreement and Amendment Agreement to the Implementation Agreement which became effective on February 11, 2021 after approval from the relevant authorities.

The address of the registered office of the Company is 301, 3rd Floor, Green Trust Tower, Blue Area, Islamabad and the Company's power plant has been set up at Post Office Raja Jang, Near Tablighi Ijtima, Raiwind Bypass, Lahore.

During the year, a subsidiary company was incorporated under the name of KEL Power Solutions (Private) Limited ("KPSL"). The principal line of business of the company shall be to carry on all or any of the businesses of generating, purchasing, importing, transforming, converting, distributing, supplying, exporting, installing solar plants, related services, supply of solar panels, obtaining agencies, establishing distribution network & accessories etc. The company has been incorporated under section 16 of the Companies Act, 2017 (XIX of 2017) on May 13, 2024. The address of the registered office of the Company is Near Tablighi Ijtima, Raiwind Bypass, Lahore.

1.1 Amendment to the Power Purchase Agreement (PPA)

On June 03, 2020, the Government of Pakistan (GoP) formed a negotiation committee (the Committee) to initiate discussion with Independent Power Producers (IPPs) including Kohinoor Energy Limited (the 'Company') on various matters, which inter alia, included "Tariff Discount" and other terms and conditions of respective PPAs. After several discussions with the Committee, a Memorandum of Understanding (MoU) was signed between the Committee and the Company on August 21, 2020.

Subsequent to the MoU, the GoP through notification dated October 7, 2020, constituted the Implementation Committee to finalize the binding agreement based on the MoU referred above. After several discussions with the Implementation Committee, CPPA-G signed the Amendment to the PPA and the Master Agreement (the Agreements) on February 11, 2021. These Agreements were approved by the Board of Directors of the Company vide a circular resolution dated February 01, 2021. Furthermore, these agreements were approved by the Federal Government through the Cabinet Committee on Energy (CCoE) on February 08, 2021.

Pursuant to the terms of these Agreements, the Company was entitled to receive outstanding receivables amounting to Rs. 4,974 million due from Power Purchaser as on November 30, 2020, in two tranches. Accordingly, the Company received Rs. 1,989 million as the 1st tranche (40%) on June 4, 2021 and Rs. 2,985 million as 2nd tranche (60%) on November 29, 2021.

As part of the Amendment to the PPA, the Company has provided a "Tariff Discount" of 11% in the escalable component of Capacity Purchase Price (CPP) and Variable Operations and Maintenance (O&M) component of Energy Purchase Price (EPP) with effect from the date of receipt of 1st tranche i.e. June 04, 2021. Moreover, there is a restriction on indexation of the 50% of the reduced escalable component of CPP when the exchange rate reaches to Rs. 168.60 / USD.

Pursuant to the clause 2.5 of the Amendment to the PPA signed by the Company and CPPA-G, the parties have also agreed that the requirement for "Company letter of credit" and "CPPA-G (formerly WAPDA) letter of credit" under section 9.4(f) of the original PPA have been deleted in the entirety.

2 Basis of preparation

2.1 Statement of compliance

These financial statements have been prepared in accordance with the accounting and reporting standards as applicable in Pakistan. The accounting and reporting standards applicable in Pakistan comprise of:

- i) International Financial Reporting Standards ('IFRS') issued by the International Accounting Standards Board (IASB) as notified under the Companies Act, 2017; and
- ii) Provisions of and directives issued under the Companies Act, 2017.

Where provisions of and directives issued under the Companies Act, 2017 differ from the IFRS, the provisions of and directives issued under the Companies Act, 2017 have been followed.

2.2 Initial application of standards, amendments or an interpretation to existing standards

The following amendments to existing standards have been published that are applicable to the Company's financial statements covering annual periods, beginning on or after the following dates as detailed below:

2.2.1 Standards, amendments to published standards and interpretations that are effective in the current year

Certain standards, amendments and interpretations to IFRS are effective for accounting periods beginning on July 1, 2023 but are considered not to be relevant or to have any significant effect on the Company's operations (although they may affect the accounting for future transactions and events) and are, therefore, not detailed in these financial statements except for the following:

During the year, the Institute of Chartered Accountants of Pakistan (ICAP) has withdrawn Technical Release 27 'IAS 12, Income Taxes (Revised 2012)' and issued the 'IAS 12 Application Guidance on Accounting for Minimum Taxes and Final Taxes' (the Guidance). Accordingly, in accordance with the Guidance, the Company has changed its accounting policy to designate the amount calculated on taxable income using the notified tax rate as an income tax expense. Any excess over the amount designated as income tax, is then recognized as a 'Levy' under 'IAS 37, Provisions, Contingent Liabilities and Contingent Assets' and IFRIC 21, which were previously being recognized as 'Income tax'.

The Company has accounted for the effects of these changes in accounting policy retrospectively under IAS 8 "Accounting Policies, Changes in Accounting Estimates and Errors". Since the tax expense of the Company during the prior period is assessed as income tax under IAS-12, therefore, no adjustment is made in these financial statements as a result of application of this guidance in respect of the prior year. The effects of application of change in accounting policy for the current year is as follows:

Had there been no change in accounting policy	Impact of change in accounting policy	After incorporating effects of change in accounting
---	--	---

(Rupees in thousand)

2024

2023

Effect on statement of profit or loss

For the year ended June 30, 2024

Final tax on return on Investments in mutual funds - (764)

 Profit before tax
 1,603,266
 (764)
 1,602,502

 Taxation
 (2,768)
 764
 (2,004)

 Profit after tax
 1,600,498
 1,600,498

 Earnings per Share
 9.44
 9.44

2.2.2 Exemption from applicability of certain standards

a) Securities and Exchange Commission of Pakistan ('SECP') through SRO 986(I)/2019 dated September 2, 2019 has granted exemption from the requirements of IFRS 16 'Leases' to all companies to the extent of their power purchase agreements executed before January 1, 2019. Therefore, the standard will not have any impact on the Company's financial statements to the extent of its PPA. For the remaining leases, the Company has assessed that the application of this standard does not have any material impact on these financial statements.

Under IFRS 16, the consideration required to be made by the lessee for the right to use the asset is to be accounted for as a finance lease. The Company's power plant's control due to purchase of total output by CPPA-G appears to fall under the scope of finance lease under IFRS 16. Consequently, if the Company were to follow IFRS 16 with respect to its power purchase agreement, the effect on the financial statements would be as follows:

	(Rupees in	thousand)
De-recognition of property, plant and equipment	(1,990,569)	(2,086,076)
Recognition of lease debtor	349,785	358,228
Decrease in un-appropriated profit at the beginning of the year	(1,727,848)	(2,065,840)
Increase in profit for the year	87,064	337,992
Decrease in un-appropriated profit at the end of the year	(1,640,784)	(1,727,848)

b) The Securities and Exchange Commission of Pakistan (SECP) through S.R.O. 229 (I) / 2019 dated February 14, 2019 notified that the standard IFRS 9, 'Financial Instruments' would be effective for reporting period / year ending on or after June 30, 2019. However, SECP through S.R.O. 985 (I) / 2019 dated September 30, 2019 granted exemption from applying expected credit loss based impairment model to financial assets due from the Government till June 30, 2021 which was further extended till June 30, 2022 vide S.R.O. 1177 (I) / 2021 dated September 13, 2021. The extension is further extended till December 31, 2024 vide S.R.O. 67(I) / 2023. Accordingly, the Company has not followed the requirements of IFRS 9 with respect to application of Expected Credit Losses in respect of trade debts and other receivables due from CPPA-G. The Company is in the process of assessing the impact of this amendment on the Company's financial statements.

2.2.3 Standards, amendments and interpretations to existing standards that are not yet effective and/or have not been early adopted by the Company

There are certain standards, amendments to the accounting standards and interpretations that are mandatory for the Company's accounting periods beginning on or after July 1, 2024, but are considered not to be relevant to the Company's operations and are, therefore, not detailed in these financial statements, except for the following:

a) Amendment to IAS 1– Non-current liabilities with covenants'

These amendments were in response to concerns raised on applying previous amendments to the classification of liabilities as current or non-current that would have become effective for reporting periods beginning on or after 2023. The new amendments aim to improve the information an entity provides when its right to defer settlement of a liability is subject to compliance with covenants within twelve months after the reporting period.

These amendments are not expected to have a material impact on the Company's financial statements when they become effective.

The new amendments are effective for annual reporting periods beginning on or after 1 January 2024 and override the previous amendments.

b) Amendment to IAS 7 and IFRS 7 - Supplier finance'

These amendments to IAS 7 and IFRS 7 require disclosures to enhance the transparency of supplier finance arrangements and their effects on an entity's liabilities, cash flows and exposure to liquidity risk. The disclosure requirements are the IASB's response to investors' concerns that some companies' supplier finance arrangements are not sufficiently visible, hindering investors' analysis.

The IASB issued amendments to IAS 7 and IFRS 7 to require specific disclosures about supplier finance arrangements (SFAs). The amendments respond to investors that said they urgently need more information about SFAs to be able to assess how these arrangements affect an entity's liabilities, cash flows and liquidity risk.

Entities will be required to aggregate the information they provide about SFAs. However, entities should disaggregate information about terms and conditions that are dissimilar, disclose explanatory information when the range of payment due dates is wide, and disclose the type and effect of non-cash changes that are needed for comparability between periods.

The Company is in the process of assessing the impact of this amendment on the Company's financial statements.

The above mentioned amendments are effective for accounting periods beginning on or after January 01, 2024.

c) Amendment to IFRS 9 and IFRS 7 - Classification and Measurement of Financial Instruments'

The amendments clarify the timing for recognizing and derecognizing certain financial assets and liabilities, introduce an exception for some financial liabilities settled via electronic cash transfers, provide additional guidance for assessing if a financial asset meets the solely payments of principal and interest (SPPI) criterion, require new disclosures for instruments with cash flow changes linked to environment, social and governance (ESG) targets, and update disclosures for equity instruments designated at Fair Value through Other Comprehensive Income (FVOCI).

These amendments are not expected to have a material impact on the Company's financial statements when they become effective.

The above mentioned amendments are effective for accounting periods beginning on or after January 01, 2026.

d) IFRS 18 Presentation and Disclosure in Financial Statements'

The new standard on presentation and disclosure in financial statements, IFRS 18, focuses on updates to the statement of profit or loss. It introduces key concepts such as the structure of the statement of profit or loss, required disclosures for certain profit or loss performance measures reported outside the financial statements (management-defined performance measures), and enhanced principles on aggregation and disaggregation applicable to the primary financial statements and notes.

The Company is in the process of assessing the impact of this amendment on the Company's financial statements.

The above mentioned standard is effective for accounting periods beginning on or after January 01, 2027.

e) International Financial Reporting Standard (IFRS) S1, 'General requirements for disclosure of sustainability-related financial information' and International Financial Reporting Standard (IFRS) S2, 'Climate-related disclosures'

The International Sustainability Standards Board (ISSB) issued its first two sustainability reporting standards on June 26, 2023, applicable on reporting periods beginning on or after January 1, 2024, subject to endorsement of the standards by local jurisdictions. These standards include the core framework for the disclosure of material information about sustainability-related risks, opportunities across an entity's value chain and set out the requirements for entities to disclose information about climate-related risks and opportunities.

IFRS S1 requires entities to disclose information about its sustainability-related risks and opportunities that is useful to primary users of general purpose financial reporting in making decisions relating to providing resources to the entity. The standards provide guidance on identifying sustainability-related risks and opportunities, and the relevant disclosures to be made in respect of those sustainability-related risks and opportunities.

IFRS S2 is a thematic standard that builds on the requirements of IFRS S1 and is focused on climate-related disclosures. IFRS S2 requires an entity to identify and disclose climate-related risks and opportunities that could affect the entity's prospects over the short, medium and long term. In addition, IFRS S2 requires entities to consider other industry-based metrics and seven cross-industry metrics when disclosing qualitative and quantitative components on how the entity uses metrics and targets to measure, monitor and manage the identified material climate-related risks and opportunities. The cross-industry metrics include disclosures on greenhouse gas (GHG) emissions, transition risks, physical risks, climate-related opportunities, capital deployment, internal carbon prices and remuneration.

The Company is in the process of assessing the impact of this amendment on the Company's financial statements.

3 Basis of measurement

3.1 These financial statements have been prepared under the historical cost convention unless specified otherwise.

3.2 Significant accounting estimates and judgements

The Company's material accounting policies are stated in note 4. Not all of these material accounting policies require the management to make difficult, subjective or complex judgments or estimates. The following is intended to provide an understanding of the policies the management considers significant because of their complexity, judgment of estimation involved in their application and their impact on these financial statements. Estimates and judgments are continually evaluated and are based on historical experience, including expectations of future events that are believed to be reasonable under the circumstances. These judgments involve assumptions or estimates in respect of future events and the actual results may differ from these estimates. The areas involving a higher degree of judgments or complexity or areas where assumptions and estimates are significant to the financial statements are as follows:

a) Useful lives and residual values of property, plant and equipment

The Company reviews the useful lives and residual values of property, plant and equipment on regular basis. Any change in estimates in future years might affect the carrying amounts of the respective items of property, plant and equipment with a corresponding effect on the depreciation charge and impairment.

b) Provision for obsolescence of stores and spares

The Company reviews stores and spares inventory items based on the technical evaluation(s) conducted in-house by the technical team. Provision is recognized against items determined to be obsolete and / or not expected to be used up till the expiry of PPA term.

4 Material accounting policy information

The material accounting policies adopted in the preparation of these financial statements are set out below. These policies have been consistently applied to all years presented, unless otherwise stated.

4.1 Taxation

Levy

In accordance with the Income Tax Ordinance, 2001, computation of final taxes is not based on taxable income. Therefore, as per IAS 12 Application Guidance on Accounting for Minimum Taxes and Final Taxes issued by the Institute of Chartered Accountants of Pakistan, these fall within the scope of IFRIC 21 / IAS 37 and accordingly have been classified as levy in these financial statements, except for taxes on normal business income which is specifically within the scope of IAS 12 and hence it continues to be categorized as current income tax.

Income tax

Income tax comprises current and deferred tax. Income tax is recognized in the statement of profit or loss except to the extent that relates to items recognized directly in equity or other comprehensive income, in which case it is recognized directly in equity or other comprehensive income.

Current

The profits and gains of the Company derived from electric power generation are exempt from tax subject to the conditions and limitations provided for in terms of clause 132 of Part I of the Second Schedule to the Income Tax Ordinance, 2001. However, full provision is made in the profit and loss account on income from sources not covered under the above clause at current rates of taxation after taking into account, tax credits and rebates available, if any.

Deferred

Deferred tax has not been provided in these financial statements as the Company's management believes that the temporary differences will not reverse in the foreseeable future due to the fact that the profits and gains of the Company derived from electric power generation are exempt from tax subject to the conditions and limitations provided for in terms of clause 132 of Part I of the Second Schedule to the Income Tax Ordinance, 2001.

4.2 Employee benefits

a) Short term obligations

Liabilities for wages and salaries, including non-monetary benefits and accumulating annual leaves that are expected to be settled wholly within twelve months after the end of the period in which the employees render the related service are recognized in respect of employees' services up to the end of the reporting period and are measured at the amounts expected to be paid when the liabilities are settled.

b) Post employment benefit - Defined contribution plan (Provident Fund)

There is an approved defined contributory provident fund for all employees. Equal monthly contributions are made both by the Company and employees to the fund at the rate of 10 percent of the basic salary subject to completion of minimum qualifying period of service as determined under the rules of the fund.

4.3 Property, plant and equipment

4.3.1 Operating fixed assets

Operating fixed assets except freehold land are stated at cost less accumulated depreciation and any identified impairment loss. Freehold land is stated at cost less any identified impairment loss. Cost in relation to certain plant and machinery comprises historical cost, exchange differences capitalized in previous years and borrowing cost mentioned in note 4.14.

Depreciation on all operating fixed assets is charged to profit or loss on the straight line method so as to write off the cost of an asset over its estimated useful life at the annual rates mentioned in note 13.1 after taking into account their residual values.

The assets' residual values and useful lives are reviewed, at each financial year end, and adjusted if the impact on depreciation is significant. The Company's estimate of the residual value of its operating fixed assets as at June 30, 2024 has not required any adjustment as its impact is considered insignificant.

Depreciation on additions to operating fixed assets is charged from the month in which the asset is available for use, while no depreciation is charged for the month in which the asset is disposed off.

The net exchange difference relating to an asset which was capitalized in line with the exemption granted by Securities and Exchange Commission of Pakistan, is being amortized in equal installments over its remaining useful life.

An asset's carrying amount is written down immediately to its recoverable amount if the asset's carrying amount is greater than its estimated recoverable amount (note 4.5).

Subsequent costs are included in the asset's carrying amount or recognized as a separate asset, as appropriate, only when it is probable that future economic benefits associated with the item will flow to the Company and the cost of the item can be measured reliably. All other repair and maintenance costs are charged to income during the period in which they are incurred.

The gain or loss on disposal or retirement of an asset represented by the difference between the sale proceeds and the carrying amount of the asset is recognized as an income or expense.

4.3.2 Capital work-in-progress

Capital work-in-progress is stated at cost less any identified impairment loss. All expenditure connected with specific assets incurred during installation and construction period are carried under capital work-in-progress. These are transferred to operating fixed assets as and when these are available for use.

4.3.3 Major spare parts and standby equipment

Major spare parts and standby equipment qualify as property, plant and equipment when an entity expects to use them for more than one year. Transfers are made to relevant operating fixed assets category as and when such items are available for use.

4.4 Intangible assets

Expenditure incurred to acquire intangible assets is stated at cost less accumulated amortisation and any identified impairment loss. Intangible assets are amortized using the straight line method over its estimated useful life at the annual rates mentioned in note 14. Intangibles assets which are fully amortized till June 30, 2024 are mentioned in note 14.2.

Amortization on additions to intangible assets is charged from the month in which an asset is available for use while no amortization is charged for the month in which the asset is disposed off.

An asset's carrying amount is written down immediately to its recoverable amount if the asset's carrying amount is greater than its estimated recoverable amount (note 4.5).

4.5 Impairment of non-financial assets

Goodwill and intangible assets that have an indefinite useful life are not subject to amortization and are tested annually for impairment, or more frequently if events or changes in circumstances indicate that they might be impaired. Other assets are tested for impairment whenever events or changes in circumstances indicate that the carrying amount may not be recoverable. An impairment loss is recognized for the amount by which the asset's carrying amount exceeds its recoverable amount. The recoverable amount is the higher of an asset's fair value less costs of disposal and value in use. For the purposes of assessing impairment, assets are grouped at the lowest levels for which there are separately identifiable cash inflows which are largely independent of the cash inflows from other assets or groups of assets (cash-generating units). Non-financial assets other than goodwill that suffered an impairment are reviewed for possible reversal of the impairment at the end of each reporting period.

4.6 Stores, spares and loose tools

Stores, spares and loose tools are valued principally at weighted average cost except for items in transit which are stated at invoice value plus other charges paid thereon till the statement of financial position date while items considered obsolete are carried at nil value.

Provision for obsolescence of stores and spare parts wherever required, is made on the basis of management's best estimate of usability of items and considering the ageing analysis prepared on an item by item basis.

4.7 Stock in trade

Inventories, except for that in transit, is valued principally at lower of cost and net realizable value. Cost is determined using First in First Out method for Furnace oil while weighted average method is used for the remaining items. Inventories in transit are stated at cost comprising invoice value plus other charges paid thereon.

Net realizable value is determined on the basis of estimated selling price in the ordinary course of business less estimated costs of completion and the estimated costs necessary to make the sale. If the expected net realizable value is lower than the carrying amount, a write-down is recognized for the amount by which the carrying amount exceeds its net realizable value.

4.8 Financial assets

4.8.1 Classification

The Company classifies its financial assets other than investments in equity instruments of subsidiary and associate in the following measurement categories:

- those to be measured subsequently at fair value [either through other comprehensive income ('OCI') or through profit or loss], and
- those to be measured at amortized cost.

The classification depends on the Company's business model for managing the financial assets and the contractual terms of the cash flows.

For assets measured at fair value, gains and losses will either be recorded in profit or loss or OCI. For investments in equity instruments that are not held for trading, this will depend on whether the Company has made an irrevocable election at the time of initial recognition to account for the equity investment at fair value through other comprehensive income (FVOCI).

The Company reclassifies debt investments when and only when its business model for managing those assets changes.

4.8.2 Recognition and derecognition

Regular way purchases and sales of financial assets are recognized on trade date, being the date on which the Company commits to purchase or sell the asset. Financial assets are derecognized when the rights to receive cash flows from the financial assets have expired or have been transferred and the Company has transferred substantially all the risks and rewards of ownership.

4.8.3 Measurement

At initial recognition, the Company measures a financial asset at its fair value plus, in the case of a financial asset not at fair value through profit or loss (FVPL), transaction costs that are directly attributable to the acquisition of the financial asset. Transaction costs of financial assets carried at FVPL are expensed in profit or loss.

Financial assets with embedded derivatives are considered in their entirety when determining whether their cash flows are solely payments of principal and interest.

Debt instruments

Subsequent measurement of debt instruments depends on the Company's business model for managing the asset and the cash flow characteristics of the asset. There are three measurement categories into which the Company classifies its debt instruments:

i) Amortized cost

Assets that are held for collection of contractual cash flows, where those cash flows represent solely payments of principal and interest, are measured at amortized cost. Interest income from these financial assets is included in other income using the effective interest rate method. Any gain or loss arising on derecognition is recognized directly in profit or loss. Impairment losses are presented as separate line item in the statement of profit or loss.

ii) FVOCI

Assets that are held for collection of contractual cash flows and for selling the financial assets, where the assets' cash flows represent solely payments of principal and interest, are measured at FVOCI. Movements in the carrying amount are taken through OCI, except for the recognition of impairment gains or losses, interest income and foreign exchange gains and losses, which are recognized in profit or loss. When the financial asset is derecognized, the cumulative gain or loss previously recognized in OCI is reclassified from equity to profit or loss. Interest income from these financial assets is included in other income using the effective interest rate method. Impairment expenses are presented as separate line item in the statement of profit or loss.

iii) FVPL

Assets that do not meet the criteria for amortized cost or FVOCI are measured at FVPL. Again or loss on a debt investment that is subsequently measured at FVPL is recognized in profit or loss in the period in which it arises.

Equity instruments

The Company subsequently measures all equity investments except for investments in equity instruments of subsidiary and associate at fair value. Where the Company's management has elected to present fair value gains and losses on equity investments in OCI, there is no subsequent reclassification of fair value gains and losses to profit or loss following the derecognition of the investment. Dividends from such investments continue to be recognized in profit or loss as other income when the Company's right to receive payments is established.

Changes in the fair value of financial assets at FVPL are recognized in the statement of profit or loss. Impairment losses (and reversal of impairment losses) on equity investments measured at FVOCI are not reported separately from other changes in fair value.

4.8.4 Impairment of financial assets other than those due from the Government of Pakistan and investment in equity instruments

The Company assesses on a forward-looking basis, the expected credit losses ('ECL') associated with its financial assets. The impairment methodology applied depends on whether there has been a significant increase in credit risk. The Company applies general 3-stage approach for loans, deposits and other receivables and bank balances i.e. to measure ECL through loss allowance at an amount equal to 12-month ECL if credit risk on a financial instrument or a group of financial instruments has not increased significantly since initial recognition.

Following are the financial assets that are subject to the ECL model:

- Long term loans;
- Loans, deposits and other receivables;
- Short term investment; and
- Bank balances.

The measurement of expected credit losses is a function of the probability of default, loss given default (i.e. the magnitude of the loss if there is a default) and the exposure at default. The assessment of the probability of default and loss given default is based on historical data adjusted by forward-looking information (adjusted for factors that are specific to the counterparty, general economic conditions and an assessment of both the current as well as the forecast direction of conditions at the reporting date, including time value of money where appropriate). As for the exposure at default for financial assets, this is represented by the assets' gross carrying amount at the reporting date. Loss allowances are forward looking, based on 12 month expected credit losses where there has not been a significant increase in credit risk rating, otherwise allowances are based on lifetime expected losses.

Expected credit losses are a probability weighted estimate of credit losses. The probability is determined by the risk of default which is applied to the cash flow estimates. The expected cash flows will include cash flows from the sale of collateral held or other credit enhancements that are integral to the contractual terms. In the absence of a change in credit rating, allowances are recognized when there is reduction in the net present value of expected cash flows. On a significant increase in credit risk, allowances are recognized without a change in the expected cash flows, although typically expected cash flows do also change; and expected credit losses are rebased from 12 month to lifetime expectations.

The Company considers the probability of default upon initial recognition of asset and whether there has been a significant increase in credit risk on an ongoing basis throughout each reporting period. To assess whether there is a significant increase in credit risk, the Company compares the risk of a default occurring on the instrument as at the reporting date with the risk of default as at the date of initial recognition. It considers available reasonable and supportable forward-looking information.

The following indicators are considered while assessing credit risk:

- actual or expected significant adverse changes in business, financial or economic conditions that are expected to cause a significant change to the counterparty's ability to meet its obligations;
- actual or expected significant changes in the operating results of the counterparty;
- significant increase in credit risk on other financial instruments of the same counterparty; and
- significant changes in the value of the collateral supporting the obligation or in the quality of third-party guarantees, if applicable.

The Company considers the following as constituting an event of default for internal credit risk management purposes as historical experience indicates that receivables that meet either of the following criteria are generally not recoverable:

- when there is a breach of financial covenants by the counterparty; or
- information developed internally or obtained from external sources indicates that the debtor is unlikely to pay its creditors, including the Company, in full (without taking into account any collaterals held by the Company).

A financial asset is credit-impaired when one or more events that have a detrimental impact on the estimated future cash flows of that financial asset have occurred. Evidence that a financial asset is credit-impaired includes observable data about the following events:

- significant financial difficulty of the issuer or the borrower;
- a breach of contract, such as a default or past due event;
- the lender(s) of the borrower, for economic or contractual reasons relating to the borrower's financial difficulty, having granted to the borrower a concession(s) that the lender(s) would not otherwise consider:

- it is becoming probable that the borrower will enter bankruptcy or other financial reorganization; or

- the disappearance of an active market for that financial asset because of financial difficulties.

Where lifetime ECL is measured on a collective basis to cater for cases where evidence of significant increases in credit risk at the individual instrument level may not yet be available, the financial instruments are grouped on the following basis:

- Nature of financial instruments;
- Past-due status;
- Nature, size and industry of borrowers; and
- External credit ratings where available.

The grouping is regularly reviewed by management to ensure the constituents of each group continue to share similar credit risk characteristics.

The Company recognizes an impairment gain or loss in the statement of profit or loss for financial assets with a corresponding adjustment to their carrying amount through a loss allowance account, except for investments in debt instruments that are measured at FVOCI, for which the loss allowance is recognized in other comprehensive income and accumulated in the investment revaluation reserve, and does not reduce the carrying amount of the financial asset in the statement of financial position.

The Company writes off financial assets, in whole or in part, when it has exhausted all practical recovery efforts and has concluded that there is no reasonable expectation of recovery. The assessment of no reasonable expectation of recovery is based on unavailability of counterparty's sources of income or assets to generate sufficient future cash flows to repay the amount. The Company may write-off financial assets that are still subject to enforcement activity. Subsequent recoveries of amounts previously written off will result in impairment gains.

4.9 Financial liabilities

Financial liabilities are recognized at the time when the Company becomes a party to the contractual provisions of the instrument. Financial liabilities at amortized cost are initially measured at fair value less transaction costs. Financial liabilities at fair value through profit or loss are initially recognized at fair value and transaction costs are expensed on profit or loss.

Financial liabilities, other than those at fair value through profit or loss, are subsequently measured at amortized cost using the effective yield method.

A financial liability is derecognized when the obligation under the liability is discharged, cancelled or expired. Where an existing financial liability is replaced by another from the same lender or substantially different terms, or the terms of an existing liability are substantially modified, such an exchange and modification is treated as a derecognition of the original liability and the recognition of a new liability, and the difference in respective carrying amounts is recognized in profit or loss.

4.10 Offsetting of financial assets and financial liabilities

Financial assets and financial liabilities are offset and the net amount is reported in the financial statements only when there is a legally enforceable right to set off the recognized amount and the Company intends either to settle on a net basis or to realize the assets and to settle the liabilities simultaneously.

4.11 Financial assets due from the Government of Pakistan

Financial assets due from the Government of Pakistan includes trade debts and other receivables due from CPPA-G under the PPA that also includes accrued amounts. The Company follows relevant requirements of IAS 39 in respect of impairment of these financial assets due to the exemption available in respect of IFRS 9 till December 31, 2024 as stated in note 2.2.2 (b).

A provision for impairment is established when there is objective evidence that the Company will not be able to collect all the amount due according to the original terms of the receivable.

The Company assesses at the end of each reporting period whether there is objective evidence that the financial asset is impaired. The financial asset is impaired and impairment losses are incurred only if there is objective evidence of impairment as a result of one or more events that occurred after the initial recognition of the asset (a 'loss event') and that loss event (or events) has an impact on the estimated future cash flows of the financial asset that can be reliably estimated. Evidence of impairment may include indications that the debtor is experiencing significant financial difficulty, default or delinquency in interest or principal payments, the probability that they will enter bankruptcy or other financial reorganization, and where observable data indicates that there is a measurable decrease in the estimated future cash flows, such as changes in arrears or economic conditions that correlate with defaults. The amount of the loss is measured as the difference between the asset's carrying amount and the present value of estimated future cash flows (excluding future credit losses that have not been incurred) discounted at the financial asset's original effective interest rate. The carrying amount of the asset is reduced and the amount of the loss is recognized in the statement of profit or loss. When the financial asset is uncollectible, it is written off against the provision. Subsequent recoveries of amounts previously written off are credited to the statement of profit or loss. If, in a subsequent period, the amount of the impairment loss decreases and the decrease can be related objectively to an event occurring after the impairment was recognized (such as an improvement in the debtor's credit rating), the reversal of the previously recognized impairment loss is recognized in the statement of profit or loss.

4.12 Cash and cash equivalents

Cash and cash equivalents are carried in the statement of financial position at cost. For the purpose of cash flow statement, cash and cash equivalents comprise cash in hand, demand deposits, other short term highly liquid investments that are readily convertible to known amounts of cash and which are subject to an insignificant risk of change in value and finances under mark-up arrangements. In the statement of financial position, finances under mark-up arrangements are included in current liabilities.

4.13 Borrowings

Borrowings are recognized initially at fair value, net of transaction costs incurred. Borrowings are subsequently stated at amortized cost. Any difference between the proceeds (net of transaction costs) and the redemption value is recognized in the profit or loss over the period of the borrowings using the effective interest method. Finance costs are accounted for on an accrual basis and are reported under accrued finance costs to the extent of the amount remaining unpaid.

Fees paid on the establishment of loan facilities are recognized as transaction costs of the loan to the extent that it is probable that some or all of the facility will be drawn down. In this case, the fee is deferred until the draw-down occurs. To the extent there is no evidence that it is probable that some or all of the facility will be drawn down, the fee is capitalized as a prepayment for liquidity services and amortized over the period of the facility to which it relates.

Borrowings are removed from the statement of financial position when the obligation specified in the contract is discharged, cancelled or expired. The difference between the carrying amount of a financial liability that has been extinguished or transferred to another party and the consideration paid, including any non-cash assets transferred or liabilities assumed, is recognized in profit or loss as other income or finance costs.

Borrowings are classified as current liabilities unless the Company has an unconditional right to defer settlement of the liability for at least twelve months after the reporting date.

4.14 Borrowing costs

General and specific borrowing costs directly attributable to the acquisition, construction or production of qualifying assets, which are assets that necessarily take a substantial period of time to get ready for their intended use or sale, are added to the cost of those assets, until such time as the assets are substantially ready for their intended use or sale. Investment income earned on the temporary investment of specific borrowings pending their expenditure on qualifying assets is deducted from the borrowing costs eligible for capitalization. All other borrowing costs are recognized in statement of profit or loss in the period in which they are incurred.

4.15 Provisions

Provisions are recognized when the Company has a present legal or constructive obligation as a result of past events, it is probable that an outflow of resources embodying economic benefits will be required to settle the obligation and a reliable estimate of the amount can be made. Provisions are reviewed at each reporting date and adjusted to reflect the current best estimate.

4.16 Contingent liabilities

Contingent liability is disclosed when:

- there is a possible obligation that arises from past events and whose existence will be confirmed only by the occurrence or non occurrence of one or more uncertain future events not wholly within the control of the Company; or
- there is present obligation that arises from past events but it is not probable that an outflow of resources embodying economic benefits will be required to settle the obligation or the amount of the obligation cannot be measured with sufficient reliability.

4.17 Government grants

Government grants are recognized where there is reasonable assurance that the grant will be received and all attached conditions will be complied with. When the grant relates to an expense item, it is recognized as income on a systematic basis over the periods that the related costs, for which it is intended to compensate, are expensed. When the grant relates to an asset, it is recognized as income in equal amounts over the expected useful life of the related asset.

When the Company receives grants of non-monetary assets, the asset and the grant are recorded at nominal amounts and recognized in profit or loss over the expected useful life of the asset, based on the pattern of consumption of the benefits of the underlying asset by equal annual instalments.

In subsequent periods, the grant shall be deducted from the related expense in the statement of profit or loss.

4.18 Segment reporting

Operating segments are reported in a manner consistent with the internal reports issued to the chief operating decision-maker. The Chief Executive Officer has been identified as the 'chief operating decision-maker', who is responsible for allocating resources and assessing performance of the operating segments. Currently, the Company is functioning as a single operating segment.

4.19 Trade debts

Trade debts are amounts due from CPPA-G in the ordinary course of business. They are generally due for settlement as referred to in note 4.20 and therefore are all classified as current. Trade debts are recognized initially at the amount of consideration that is unconditional unless they contain significant financing components, when they are recognized at fair value. The Company holds the trade debts with the objective to collect the contractual cash flows and therefore measures them subsequently at amortized cost using the effective interest method, less provision for impairment.

4.20 Revenue recognition

Revenue shall be recognized when (or as) the Company satisfies a performance obligation by transferring a promised good or service (i.e. an asset) to a customer. An asset is transferred when (or as) the customer obtains control of that asset and thus has the ability to direct the use and obtain the benefits from the good or service.

Revenue from the sale of electricity to CPPA-G, the sole customer of the Company, is recorded on the following basis:

- Capacity Purchase Price revenue is recognized over time, based on the capacity made available to CPPA-G, at rates as specified under the PPA with CPPA-G, as amended from time to time; and
- Energy Purchase Price revenue is recognized at a 'point in time', as and when the Net Electrical Output (NEO) are delivered to CPPA-G.

Capacity and Energy revenue is recognized based on the rates determined under the mechanism laid down in the PPA.

Delayed payment mark-up on amounts due under the PPA is accrued on a time proportion basis by reference to the amount outstanding and the applicable rate of return under the PPA.

Invoices are generally raised on a monthly basis and are due after 25 days from the date of submission by the Company to CPPA-G.

4.21 Finance income

Finance income comprises interest income on funds invested (financial assets), dividend income, gain on disposal of financial assets and changes in fair value of investments. Interest income is recognized as it accrues in profit or loss, using effective interest method. Dividend income is recognized in profit or loss on the date that the Company's right to receive payment is established.

4.22 Foreign currency transactions and translation

a) Functional and presentation currency

Items included in the financial statements of the Company are measured using the currency of the primary economic environment in which the Company operates (the functional currency). The financial statements are presented in Pak Rupees, which is the Company's functional and presentation currency.

b) Transactions and balances

Foreign currency transactions are translated into the functional currency using the exchange rates at the dates of the transactions. Foreign exchange gains and losses resulting from the settlement of such transactions, and from the translation of monetary assets and liabilities denominated in foreign currencies at year end exchange rates, are generally recognized in profit or loss.

Foreign exchange gains and losses that relate to borrowings are presented in the statement of profit or loss, within finance costs. All other foreign exchange gains and losses are presented in the statement of profit or loss on a net basis within other gains/(losses).

Non-monetary items that are measured at fair value in a foreign currency are translated using the exchange rates at the date when the fair value was determined. Translation differences on assets and liabilities carried at fair value are reported as part of the fair value gain or loss. For example, translation differences on non-monetary assets and liabilities such as equities held at fair value through profit or loss are recognized in profit or loss as part of the fair value gain or loss, and translation differences on non-monetary assets such as equities classified as at fair value through other comprehensive income are recognized in other comprehensive income.

4.23 Dividend and appropriation to reserves

Dividend and other appropriation to reserves are recognized in the financial statements in the period in which these are approved.

4.24 Trade and other payables

Trade and other payables are obligations to pay for goods or services that have been acquired in the ordinary course of business from suppliers. Trade and other payables are presented as current liabilities unless payment is not due within 12 months after the reporting period. Trade and other payables are recognized initially at fair value and subsequently measured at amortized cost using the effective interest method. Exchange gains and losses arising on translation in respect of liabilities in foreign currency are added to the carrying amount of the respective liabilities.

4.25 Share capital

Ordinary shares are classified as equity and recognized at their face value. Incremental costs directly attributable to the issue of new shares are shown in equity as a deduction, net of tax, if any.

4.26 Rounding off amounts

All amounts presented in these financial statements and notes have been rounded off to the nearest thousand Rupees unless otherwise stated.

5 Issued, subscribed and paid up capital

- **5.1** This represents 169,458,614 (2023: 169,458,614) ordinary shares of Rs. 10 each fully paid in cash.
- 5.2 All ordinary shares rank equally with regard to the Company's residual assets. Holders of these shares are entitled to dividends as declared from time to time and are entitled to one vote per share at general meetings of the Company.

6 Long term finance- secured

This represented long term financing facility (running musharaka facility) availed from Faysal Bank Limited (through its Islamic Banking Division) as a Participating Financial Institution under State Bank of Pakistan's (SBP) Refinance Scheme for Payment of Wages and Salaries to the Workers and Employees of Business Concerns ('Refinance Scheme'). The total facility available amounted to Rs. 145 million. The financing was secured against pari passu charge over all the present and future current asset. It carried mark-up at the rate of SBP Profit Rate under the Refinance Scheme plus 1.50% per annum, payable on quarterly basis. The remaining installments were fully paid off during the prior year. The reconciliation of carrying amount is as follows:

2024

2023

		(Rupees ir	thousand)
	Long term loan	-	-
	Less: Current portion shown under current liabilities	-	-
	- note 6.1	-	
6.1	The reconciliation of carrying amount is as follows		
	Opening balance	-	28,070
	Loan repaid	-	(28,903)
	Unwinding of interest expense	-	833
		-	-
	less: Current portion shown under current liabilities	-	
		-	<u> </u>

		2024 (Rupees in	2023 thousand)
7	Deferred grant		
	As at July, 01	-	630
	Unwinding of grant	-	(630)
	As at June, 30	-	
	Represented by:		
	Non-current portion		
	Current portion	-	-
	Current portion	-	
		-	
7.1	Government grant had been recognized against loan obtained under the salaries and wages in lieu of below market-interest rate payable on this conditions or contingencies attached to this grant effecting its recognition	loan. There ar	e no unfulfilled
		2024	2023
		(Rupees in	thousand)
8	Employee benefits		
	Accumulating compensated absences - note 8.1	10,838	9,473
8.1	Movement in accumulating compensated absences is as follows:		
	Opening balance	9,473	8,054
	Provision for the year	21,890	20,331
		31,363	28,385
	Less: Payments made during the year	(20,525)	(18,912)
	Closing balance	10,838	9,473

9 Short term finances - secured

Short term borrowings under mark-up and Shariah arrangements obtained as under:

2024		2023
(Rupees	in	thousand)

Under mark up arrangements - secured - note 9.1	836,119	498,481
Under arrangements permissible under Shariah - secured - note 9.2	1,640,018	500,000
	2,476,137	998,481

9.1 Markup Arrangements

Short term finances available from commercial banks under mark up arrangements amount to Rs. 4,000 million (2023: Rs. 4,000 million). The rates of mark up for finances under mark up arrangement ranged from 21.12% to 23.66% per annum (2023: 12.64% to 21.98% per annum). Various sub facilities comprising money market loans and letters of guarantee have also been utilized during the year. The security and other agreements, negotiable instruments and documents to be executed by the Company in favor of the bank shall be in the form and substance satisfactory to the bank. The Company shall execute or cause to be executed all such instruments, deeds or documents, which the bank may in its sole discretion require. Out of the aggregate running finances availed by the Company, Rs. 4,000 million are secured by joint pari passu charge on current assets.

9.2 Arrangements permissible under shariah

Short term finances available from Islamic banks under Islamic arrangements amount to Rs. 3,150 million (2023: Rs. 3,150 million). The rates of mark up for finances under arrangements permissible under shariah ranged from 20.96% to 23.64% per annum (2023: 14.4% to 21.98% per annum) on the balances outstanding. Out of the aggregate running finances availed by the Company, Rs. 3,150 Million are secured by joint pari passu charge on current assets.

9.3 Of the aggregate facility of Rs. 1475 million (2023: Rs. 975 million) for opening letters of credit and Rs. 7 million (2023: Rs. 10 million) for guarantees, the amount utilized as at June 30, 2024 was Rs. 135.22 million (2023: Rs. 158.68 million) and Rs. 6.68 million (2023: Rs. 6.46 million) respectively.

2024 2023 (Rupees in thousand)

10 Trade and other payables

	289,655	291,446
	74,579	60,015
	7,975	6,017
- note 10.1	80,163	78,750
10.2, 10.3 & 10.4	138,927	106,861
- note 10.5	198	188
- note 10.6	2,502	2,237
	3,562	-
- note 15.2	1,000	-
	6,455	5,317
	605,016	550,831
	10.2, 10.3 & 10.4 - note 10.5 - note 10.6	74,579 7,975 - note 10.1 80,163 10.2, 10.3 & 10.4 138,927 - note 10.5 198 - note 10.6 2,502 3,562 - note 15.2 1,000 6,455

2024 2023 (Rupees in thousand)

| 55

10.1 Movement in Workers' Profit Participation Fund

	Opening balance		78,750	75,479
	Provision for the year	- note 19.2	80,163	78,750
			158,913	154,229
	Less: Payments made during the year		(78,750)	(75,479)
	Closing balance		80,163	78,750
10.2	Movement in Workers' Welfare Fund			
	Opening balance		106,861	75,361
	Provision for the year	- note 19.3	32,066	31,500
	Closing balance		138,927	106,861

- 10.3 This represents provision recognized as per 'The Punjab Workers' Welfare Fund Act 2019'. Under the Act, the Company is liable to pay to Workers' Welfare Fund, a sum equal to two percent of its total income, which is higher of, profit before taxation or provision for taxation as per accounts or the declared income as per the return of income.
- 10.4 This includes provisions pertaining to years 2019 to 2024. As per the legal advice available with it, the Company has not paid this amount until it is duly ascertained whether this is required to be paid to the Federal Government or the Provincial Government.
- 10.5 This represents advances and security deposits which are repayable on demand or on the cancellation of agreement. These are utilized for the purpose of the business in accordance with the terms of section 217 of the Act.
- The investments by the provident fund have been made in accordance with the provisions of section 218 of the Companies Act, 2017 and the conditions specified thereunder.

		2024	2023
11	Accrued finance cost	(Rupees i	n thousand)
	Mark up on short term finances under mark up arrangements - secured	26,971	63,111
	Profit on short term arrangements permissible under Shariah - secured	38,657	49,657
		65,628	112,768

12 Contingencies and commitments

12.1 Contingencies

(i) CPPA-G (formerly WAPDA) imposed Liquidated Damages (LDs) on the Company amounting to Rs. 353.85 million (2023: Rs. 353.85 million) during the period from 2011 to 2013 because of failure to dispatch electricity due to CPPA-G's non-payment of dues on timely basis and consequential inability of the Company to make advance payments to its fuel supplier - Pakistan State Oil Company Limited (PSO), that resulted in inadequate level of electricity production owing to shortage of fuel.

The Company disputed and rejected the claim on account of LDs because under the terms of PPA, no LDs can be charged to the Company due to the reasons caused solely by the Power Purchaser i.e. CPPA-G.

According to legal advisors of the Company, there are adequate grounds to defend the claim for such LDs, therefore no provision has been made in these financial statements.

(ii) CPPA-G (formerly WAPDA) imposed LDs on the Company amounting to Rs 179.32 million (2023: Rs 179.32 million) due to incorrect calculation from 2011 till April 2018. The Company has disputed these LDs because CPPA-G has ignored certain factors applicable for the calculation of LDs under the terms of the PPA.

For settlement of the dispute, several discussions were held between the officials of CPPA-G and the Company. Consequent to the mutual discussion, CPPA-G has agreed to calculate the LDs using a model consistent with the terms of the PPA. However, the said model has not yet been applied to recalculate the LDs imposed prior to April 2018. Resultantly, there have been no disputed LDs since May 2018.

Management is confident that the LDs imposed prior to April 2018 will also be revised by CPPA-G. The impact of LDs calculated under the agreed model for the period preceding April 2018 has been assessed to be insignificant and therefore, no provision has been made in these financial statements.

(iii) A sales tax demand of Rs. 505.41 million was raised against the Company through order dated August 29, 2014 by the Assistant Commissioner Inland Revenue ('ACIR') by disallowing input sales tax for the tax periods from August, 2009 to June, 2013. Such amount was disallowed on the grounds that the revenue derived by the Company on account of 'capacity purchase price' was against a non-taxable supply and thus, the entire amount of input sales tax claimed by the Company was required to be apportioned with only the input sales tax attributable to other revenue stream i.e. 'energy purchase price' admissible to the Company. Against the aforesaid order, the Company preferred an appeal before the Commissioner Inland Revenue (Appeals) ('CIR(A)') who vide its order dated November 6, 2014, upheld the ACIR's order on the issue regarding apportionment of input sales tax with the caveat that tax demand pertaining to period of show cause notice beyond the limitation of five years cannot be sustained and reduced from the tax demand. Subsequently, the Company preferred an appeal before the Appellate Tribunal Inland Revenue ('ATIR'). Additionally, the Company had filed an application with the Lahore High Court seeking a stay in recovery of tax arrears, default surcharge and penalty.

The Lahore High Court, in its order dated December 31, 2014, stayed the recovery of the tax demand along with default surcharge and penalty till adjudication by the ATIR, subject to deposit of Rs. 10 million with the Tax Department which the Company duly submitted on January 7, 2015. The ATIR vide its order dated May 4, 2015, upheld the CIR(A)'s order on the issue regarding apportionment of input sales tax. Thereafter, the Company filed an appeal against the decision of ATIR in the Lahore High Court.

The Lahore High Court vide its judgment dated October 31, 2016 has decided the case in favor of the Company. Subsequently, the tax department being aggrieved, filed a leave for appeal before the Supreme Court of Pakistan. The management is of the view that there are meritorious grounds available to defend the foregoing demands in the Supreme Court of Pakistan. Consequently, no provision for such demand has been made in these financial statements.

(iv) A sales tax demand of Rs. 184.13 million was raised against the Company through order dated August 27, 2019 by the Deputy Commissioner Inland Revenue ('DCIR') on account of inadmissible input tax related to 'capacity purchase price', sales tax default on account of suppression of sales related to tax periods from July, 2015 to June, 2016 and inadmissible input tax claimed by the Company. Against the aforesaid order, the Company preferred an appeal before Commissioner Inland Revenue (Appeals) ('CIR(A)') on September 16, 2019. Out of Rs. 184.13 million, CIR(A) through order dated July 08, 2021 has deleted the demand of Rs. 152.95 million raised on account of inadmissible input tax related to 'capacity purchase price', whereas the remaining demand of Rs. 31.18 million raised related to sales tax default on account of suppression of sales for the tax periods from July, 2015 to June, 2016 and inadmissible input tax claimed by the Company have been remanded back to the DCIR. The management is of the view that there are meritorious grounds available to defend the foregoing demand. Consequently no provision for such demand has been made in these financial statements.

(v) The Company has issued the following guarantees in favor of:

Sui Northern Gas Pipelines Limited on account of payment of dues against gas sales etc., amounting to Rs. 6.68 million (2023: Rs. 6.46 million).

12.2 Commitments

- (i) Letters of credit / bank contracts other than capital expenditure as at end of current year are Rs. 40.11 million (2023: 40.34 million).
- (ii) Letters of credit / bank contracts for capital expenditure as at end of current year are Rs. 95.11 million (2023: Rs. 118.34 million).

2024 2023 (Rupees in thousand)

13 Property, plant and equipment

Operating fixed assets	- note 13.1	2,235,446	2,290,383
Major spare parts and standby equipment	- note 13.2	147,202	73,365
Capital work in progress	- note 13.3	-	-
		2,382,648	2,363,748

Property, plant and equipment 13.1

Total	2,290,382 412,701 (4,821)	(462,816) 2,235,446	10,432,726 (8,197,280) 2,235,446		2,624,932 93,197	(4,742) (423,004) 2,290,383	10,036,303 (7,745,920) 2,290,383	
Vehicles	46,656 58,317 (4,782)	(12,423) 87,768	130,685 (42,917) 87,768	20%	35,427 26,873	(4,742) (10,903) 46,655	87,967 (41,312) 46,655	20%
Furniture and fixtures	8 ' '	. 8	7,884 (7,866)	10%	6 '	(2)	7,884 (7,867)	10%
Computers	2,389 1,176 (39)	(1,425) 2,101	53,339 (51,238) 2,101	33%	787 2,663	(1,059) 2,391	52,840 (50,449) 2,391	33%
Electric appliances and equipment nousand)	3,862 1,219	(1,149) 3,932	33,352 (29,420) 3,932	10%	4,580 545	(1,263) 3,862	32,133 (28,271) 3,862	10%
Elect Laboratory appliance equipment equipr (Rupees in thousand)	409	(347)	5,561 (5,499) 62	10%	885	- (477) 408	5,561 (5,153) 408	10%
Office appliances and equipment	242 127 -	(102)	5,537 (5,270) 267	10%	383	- (140) 243	5,411 (5,168) 243	10%
Plant and machinery	2,059,075 351,862	(426,060) 1,984,877	9,477,702 (7,492,825) 1,984,877	4.5% - 33%	2,383,809	(387,850) 2,059,075	9,125,840 (7,066,765) 2,059,075	4.5% - 33%
Buildings on freehold land	84,522	(21,309) 63,213	625,457 (562,244) 63,213	4% - 9%	105,833	- (21,310) 84,523	625,458 (540,935) 84,523	4% - 9%
Freehold	93,209	93,209	93,209		93,209	93,209	93,209	
	Net carrying value basis (NBV) Year ended June 30, 2024 Opening balance Additions (at cost) Disposals (at NBV)	Depreciation charge Closing balance	As at June 30, 2024 Cost Accumulated depreciation Net book value (NBV)	Depreciation rate per annum	Net carrying value basis (NBV) Year ended June 30, 2023 Opening balance Additions (at cost)	Disposals (at NBV) Depreciation charge Closing balance	As at June 30, 2023 Cost Accumulated depreciation Net book value (NBV)	Depreciation rate per annum

- The cost of fully depreciated assets which are still in use as at June 30, 2024 is Rs. 982.43 million (2023: Rs. 801.5 million). 13.1.1
- Immovable fixed assets of the Company are situated at Head Office, Post Office Raja Jang, near Tablighi Ijtima, Raiwind Bypass, Lahore, Pakistan. Freehold land represents 256 kanal of land situated at Post Office Raja Jang, near Tablighi Ijtima, Raiwind Bypass, Lahore out of which approximately 16 kanal represent covered area. 13.1.2
- 13.1.3 The depreciation charge for the year has been allocated as follows:
- 13.1.3 The depreciation charge for the year has been allocated as follows:

2023 thousand)	413,531	9,473	423,004
2024 2023 (Rupees in thousand	452,283	10,533	462,816
Note	22	23	
	Cost of sales	Administrative expenses	

Disposal of operating fixed assets 13.1.4

The details of property, plant and equipment disposed of during the year having individual book value exceeding Rs. 500,000 or more are as follows:

				2	2024		
Particulars of assets	Sold to / Transferred to	Cost	Accumulated depreciation	Book value	Sale proceeds	Gain / (loss)	Mode of disposal
Assets with book value greater than Rs. 0.5 Million	Employees						
Vehicle	Malik Arif	2,926	2,341	585	546	(39)	Company Policy
venicle Vehicle	Kanmat Ullan Muhammad Ashraf	4,034 3,128	2,503	1,775	1,7,5		Company Policy Company Policy
Vehicle	Muhammad Asif	3,255	1,909	1,346	651	(969)	Company Policy
Other assets with book value less than Rs. 0.5 Million							
Various		2,932	2,442	490	342	(148)	-op-
		16,275	11,454	4,821	3,939	(882)	
				2 (Rupees i	2023 (Rupees in thousand)		
Assets with book value greater than Rs. 0.5 Million	Employees	Cost	Accumulated depreciation	Book value	Book value Sale proceeds	Gain / (loss)	Gain / (loss) Mode of disposal
Vehicle	Mr. Wagas Ahmed Bhatti	1.856	223	1.634	1.634		Company Policy
Vehicle	Mr. Syed Ghazanfar Ali Zaidi	7,054	4,608	2,445	2,445		Company Policy
Other assets with book value less than Rs. 0.5 Million		o constant of the constant of	r C	r co	o c'f		
Various		4,407	3,743	663	2,024	1,361	ор
		13,317	8,574	4,742	6,103	1,361	

13.2 This amount represents the mechanical store items including coupling flexible set and pieces of piston crown coated which are held for capitalization.

			2024 (Rupees in th	2023 nousand)
13.3	Capital work in progress			•
	Plant and machinery		-	
13.3.1	Movement in capital work in progress			
	Opening balance Additions during the year		- 14,616	- 591
	Capitalized during the year		(14,616)	(591)
14	Intangible assets			
		Computer software's	Others	Total
	Net carrying value basis	(Rupe	ees in thousand)
	Year ended June 30, 2024			
	Opening net book value (NBV)	1,857	223	2,080
	Amortization charge	(450)	(56)	(506)
	Closing net book value (NBV)	1,407	<u>167</u>	1,574
	Gross carrying value basis			
	As at June 30, 2024			
	Cost	22,117	1,000	23,117
	Accumulated amortization	(20,710)	(833)	(21,543)
	Net book value (NBV)	1,407	<u>167</u>	1,574
	Amortization rate per annum	6.25% - 8.82%	5.56%	
	Net carrying value basis			
	Year ended June 30, 2023			
	Opening net book value (NBV)	2,306	278	2,584
	Amortization charge	(449)	(55)	(504)
	Closing net book value (NBV)	1,857	223	2,080

62	KOHINOOR ENERGY LIMITED	Annual Report 2024

		Computer software's	Others	Total
		(Rupee	s in thousand	1)
	Gross carrying value basis			
	As at June 30, 2023			
	Cost Accumulated amortization Net book value (NBV)	22,117 (20,260) 1,857	1,000 (777) 223	23,117 (21,037) 2,080
	Amortization rate per annum	6.25% - 8.82%	5.56%	
14.1	The amortization charge for the year has been		2024 (Rupees in	2023 thousand)
14.1	The amortization charge for the year has been allocated as follows:			
	Administrative expenses	- note 23	506	504
14.2	The cost of fully amortized assets which are still in tension.	use as at June 30, 202	24 is Rs. 16.50	million (2023:
			2024 (Rupees in	2023 thousand)
15	Long term loans, deposits and investments			
	Long term loans and deposits Long term investments	- note 15.1 - note 15.2	144 1,000 1,144	144 - 144
15.1	Long term loans and deposits			
	Loans to employees - considered good - Executives	- note 15.1.1	3,000	6,057 6,057
	Current portion included in current assets - Executives	- note 15.1.1	(3,000)	(6,057) (6,057)
	Security Deposits		144 144	144 144

15.1.1 These represent interest free loans to executives and other employees for purchase of residential plot, construction of house, purchase of motor cars etc. and are repayable in monthly instalments over a year. Loans for purchase of residential plots and construction of house are secured against titled documents of asset. Loans for purchase of motor cars are secured by registration of motor cars in the name of the Company. Security deposits include the amount paid to Central Depository Company. These loans have not been carried at amortized cost as the effect of discounting is not considered material.

15.1.2 The maximum amount outstanding at the end of any month from executives aggregated Rs. 17.88 million (2023: Rs. 6.68 million).

> 2024 2023 (Rupees in thousand)

15.2 Long term investments

- Investment in Kel Power Solutions (Private) Limited - note 15.2.1

1.000

During the year, Kel Power Solutions (Private) Limited, a wholly owned subsidiary was incorporated. As at June 30, 2024, no payment has been made against shares subscribed and accordingly the amount has been shown as payable as disclosed in Note 10, however the incorporation expenses of this subsidiary were born by the Company as disclosed in note 19.5.

> 2024 2023 (Rupees in thousand)

16 Stores, spares and loose tools

	Stores		11,935	9,178
	Spares		419,735	358,400
	Loose tools		759	709
			432,429	368,287
	Provision for obsolete stores and spares	- note 16.1	(28,642)	(28,642)
			403,787	339,645
16.1	Provision for obsolete stores and spares			
	Opening balance		28,642	14,138
	Provision made during the year		-	14,504
	Closing balance		28,642	28,642

16.2 Stores and spares include items which may result in fixed capital expenditure but are not distinguishable.

> 2024 2023 (Rupees in thousand)

17 Stock in trade

Furnace oil	557,467	944,604
Diesel	2,670	2,149
Lubricating oil	9,278	37,377
	569,415	984,130

2024 2023 (Rupees in thousand)

18 Trade debts - net

Trade receivables from CPPA-G - secured			
- Considered good		2,853,377	2,320,379
- Considered doubtful		-	-
	- note 18.1	2,853,377	2,320,379
Provision for doubtful debts	- note 18.2	-	-
		2,853,377	2,320,379

This includes an overdue amount of Rs. 1,264.19 million (2023: Rs. 517.65 million) receivable from CPPA-G (formerly WAPDA). The trade debts are secured by a guarantee from the Government of Pakistan (GoP) under the Implementation Agreement. These are in the normal course of business and are interest free, however, a penal mark up at the rate of base rate plus 2% per annum is charged in case the amounts are not paid within due dates, the base rate being the State Bank of Pakistan's reverse repo rate. The penal mark up rate charged during the year was 23.50% to 25.00% (2023: 16.75% to 25%) per annum. These include unbilled receivables aggregating to Rs. 1,214.33 million (2023: Rs. 1,439.15 million).

Aging analysis of trade debts is given in note 34.1(b)(i).

2024 2023 (Rupees in thousand)

18.2 Provision for doubtful debts

Opening balance	- note 18.3	-	430,517
Provision written off during the year		-	(430,517)
Closing balance		-	

18.3 This represented a receivable amount pertaining to eligibility of indexation of non-escalable component (NEC) of the capacity purchase price relating to the period subsequent to the repayment of foreign currency loan. This was disputed by CPPA-G (formerly WAPDA) in year ended June 30, 2010 taking the stance that under the Power Purchase Agreement (PPA) indexation is allowed until the repayment of foreign currency loan, and since the loan was fully repaid in September, 2008, therefore no indexation was to be allowed from September, 2008 onwards. CPPA-G had earlier paid this amount relating to the period from September, 2008 to September, 2009 but subsequently withheld this amount in June, 2010 against the invoices of April, 2010.

The matter was referred to an expert by the management of the Company who decided in favor of the Company stating that adjustment of the amount is unlawful since the underlying invoices were not disputed within the prescribed period of 180 days. However, CPPA-G did not accept the decision of the expert.

During the year 2019, the management of the Company decided not to pursue the recoverability of this amount and a provision against the same was recorded. Subsequently, the provision was written off during the prior year.

2024		2023
(Rupees	in	thousand)

19 Loans, advances, deposits, prepayments and other receivables

Current portion of long term loans to employees	- note 15.1	3,000	6,057
Advances - considered good			
- To employees	- note 19.1	2,879	2,332
- To suppliers		322,316	629,880
Prepayments		1,624	11,433
Claims recoverable from CPPA-G for pass through	items:		
- Workers' Profit Participation Fund	- note 19.2	80,163	78,750
- Workers' Welfare Fund	- note 19.3	138,927	106,861
Sales tax receivable		-	65,292
Margin against letter of guarantee		3,020	2,804
Other receivables - considered good		1,029	17
Incorporation expense receivable - KPSL	- note 19.5	43	-
		553,001	903,426

19.1 Included in advances to employees are amounts due from executives of Rs. 0.79 million (2023: Rs. 0.75 million).

2024 2023 (Rupees in thousand)

19.2 Movement in Workers' Profit Participation Fund is as follows:

	Opening balance		78,750	75,479
	Provision for the year	- note 10.1	80,163	78,750
			158,913	154,229
	Receipts during the year		(78,750)	(75,479)
	Closing balance	- note 19.4	80,163	78,750
19.3	Movement in Workers' Welfare Fund is as follows:			
	Opening balance		106,861	75,361
	Provision for the year	- note 10.2	32,066	31,500
	Closing balance	- note 19.4	138,927	106,861

19.4 Under section 14.2(a) of Part III of Schedule 6 to the Power Purchase Agreement (PPA) with CPPA-G, payments to Workers' Profit Participation Fund and Workers' Welfare Fund are recoverable from CPPA-G as pass through items. Furthermore, please refer to note 10.4 which describes the matter of non-payment of WWF.

19.5 This represents receivable from related party, Kel Power Solutions (Private) Limited, on account of incorporation expenses paid by the Company on its behalf.

2024 2023 (Rupees in thousand)

20 Cash and cash equivalents

Cash at banks			
Current accounts		4,372	1,173
Saving accounts and term deposits			
- Under interest / mark up arrangements	- note 20.1	338,645	201,395
- Retention account - Onshore		21,377	17,089
- Term Deposit Receipts		600,000	-
- Under arrangements permissible under Shariah	- note 20.1	99	22
		960,121	218,506
		964,493	219,679
Cash in hand		2,299	1,338
		966,792	221,017

20.1 The balance in savings bank accounts bear mark up at rates ranging from 20.10% to 20.50% per annum (2023: 12.25% to 19.50% per annum) and balance in accounts under arrangements permissible under Shariah bear profit at the rates ranging from 4.29% to 20.5% per annum (2023: 3.25% to 20.5%).

2024 2023 (Rupees in thousand)

21 Revenue

Energy Purchase Price revenue	8,517,998	11,882,148
Less: Sales tax	(1,299,356)	(1,751,032)
	7,218,642	10,131,116
Capacity Purchase Price revenue	2,446,893	1,966,432
Delayed payment mark-up	344,358	485,589
	10,009,893	12,583,137

21.1 This represents revenue from contract with sole customer of the Company i.e. CPPA-G.

2024 2023 (Rupees in thousand)

22 Cost of sales

Raw material consumed		6,445,681	9,139,913
Salaries, wages and benefits	- note 22.1	266,737	260,525
Stores and spares consumed		230,863	131,380
Depreciation on operating fixed assets	- note 13.1.3	452,283	413,531
Fee and subscription		5,022	3,935
Insurance		138,567	104,702
Travelling, conveyance and entertainment		39,505	33,045
Repairs and maintenance		14,693	17,113
Communication charges		2,176	3,495
Electricity consumed in-house		67,524	44,095
Environmental expenses		583	857
Liquidated damages		83	18
Contracted services		43,049	24,732
Provision for obsolete stores and spares	- note 16.1	-	14,504
Miscellaneous		5,221	2,924
		7,711,987	10,194,769

22.1 Salaries, wages and other benefits include Rs. 10.95 million (2023: Rs. 10.65 million) in respect of provision for accumulating compensated absences and Rs. 10.53 million (2023: Rs. 10.01 million) in respect of provision for defined contribution provident fund.

2024 2023 (Rupees in thousand)

23 Administrative expenses

Salaries, wages and benefits	- note 23.1	212,634	175,944
		3,313	,
Communication charges		3,313	2,553
Depreciation on operating fixed assets	- note 13.1.3	10,533	9,473
Amortization on intangible assets	- note 14.1	506	504
Insurance		3,318	3,122
Travelling, conveyance and entertainment		61,256	49,193
Repairs and maintenance		3,081	3,703
Legal and professional charges	- note 23.2	7,522	5,994
Community welfare expenses		11,299	9,223
Rents, rates and taxes		302	752
Fee and subscription		19,857	25,796
Security expenses		9,702	10,245
Environmental expenses		15,580	12,538
Contracted services		14,853	12,025
Miscellaneous	- note 23.4	12,014	10,191
		385,770	331,256

KOHINOOR ENERGY LIMITED Annual Report 2024 68 | 23.1 Salaries, wages and other benefits include Rs. 10.94 million (2023: Rs. 9.68 million) in respect of provision for accumulating compensated absences and Rs. 4.45 million (2023: Rs. 3.87 million) in respect of provision for defined contribution provident fund. 2024 2023 (Rupees in thousand) 23.2 Legal and professional charges include the following: In respect of auditors' services for: - Statutory audit 2,326 2,023 - Advice regarding certain taxation matters 1,575 748 - Half yearly review and certifications 843 - Out of pocket expenses 302 366 5,046 3,137 23.3 **Employees of the Company** Total number of employees as at June 30 139 139 Average number of employees 138 141 23.4 During the year ended June 30, 2024, an amount of Rs. 1.50 million was donated to Khursheed Begum Eye Hospital. None of the directors and their spouses had any interest in any of the donees during the year. 2024 2023 (Rupees in thousand) 24 Other expenses Loss on sale of fixed assets 882 - note 24.1 24.1 This represented the loss arising on the disposal of Vehicles and Computers which are a part of Company's Property, Plant and Equipment. 2024 2023 (Rupees in thousand) 25 Other income Income on bank deposits - note 25.1 6,911 5,306

1,361

199

6,866

5,093 12,004

Gain on sale of fixed assets

Exchange gain

Dividend Income

		2024 (Rupees ir	2023 n thousand)
25.1	Income on bank deposits		
	Income on bank deposits under mark up arrangements	5,125	844
	Income on bank deposits under arrangements permissible under Shariah	1,786	4,462
		6,911	5,306
26	Finance costs		
	Mark up on short term finances - secured	318,036	487,728
	Long term finances - secured	-	152
	Bank guarantee and commission	83	55
	Others	1,873	1,037
		319,992	488,972
27	Levy - final tax		
	Levy - final tax - note 27.1	764	
27.1	This represents final taxes (2023: nil) paid under sections 5 of Increpresenting levy in terms of requirements of IFRIC 21 and IAS 37.	come Tax Ord	dinance, 2001,
		2024 (Rupees in	2023 n thousand)
28	Taxation		
	Taxation - note 28.1	2,004	1,539
28.1	Current taxation		
	- For the year - Prior year	2,004	1,539 -
	yea.	2,004	1,539
28.2	Tax charge reconciliation		
	Profit before taxation	1,602,502	1,575,006
	Tax at applicable rate of 29% (2023: 29%) Tax effect of exempt income referred to in note 4.1 Tax charge	464,726 (462,722) 2,004	456,752 (455,213) 1,539
28.3	This represents tax liability of the Company calculated under the relev Tax Ordinance, 2001.	ant provisions	of the Income

2024

(Rupees in thousand)

2023

29	Cash generated from operations		
	Profit before taxation	1,602,502	1,575,006
	Adjustment for non-cash charges and other items:		
	- Depreciation on property, plant and equipment	462,816	423,004
	- Amortization on intangible assets	506	504
	- Loss / (Gain) on disposal of property, plant and equipment	882	(1,361)
	- Income on bank deposits	(6,911)	(5,306)
	- Dividend Income	(5,093)	-
	- Charge for employee retirement and other benefits	21,890	20,331
	- Exchange gain	-	(199)
	- Provision for obsolete store and spares	-	(14,504)
	- Finance costs on borrowings	319,992	488,972
	Profit before working capital changes	2,396,584	2,486,447
	Decrease / (increase) in current assets		
	Decrease / (increase) in current assets - Stock in trade	444 745	(60.070)
		414,715	(68,270)
	- Stores, spares and loose tools	(64,142)	(54,962)
	- Trade debts	(532,998)	1,864,839
	- Loans, advances, deposits,	250 425	(170 510)
	prepayments and other receivables	350,425 168,000	(178,518) 1,563,089
	Increase in current liabilities	100,000	1,303,009
	- Trade and other payables	54,185	90,659
	- Trade and other payables	222,185	1,653,748
		222,100	1,000,740
		2,618,769	4,140,195
30	Cash and cash equivalents		
	Cash and cash equivalents - note 20	966,792	221,017
	Finances under mark up arrangements - note 9	(2,476,137)	(998,481)
	· ·	(1,509,345)	(777,464)

31 Remuneration of Chief Executive, Directors and Executives

31.1 The aggregate amount charged in the financial statements for the year for remuneration, including certain benefits, to the chief executive, directors and executives of the Company is as follows:

	Chief Executive		Non-Executive Director		Executives	
	2024	2023	2024	2023	2024	2023
			(Rupees in the	nousand)		
Short term employee benefits						
Managerial remuneration	13,997	12,387	24,146	21,368	87,959	56,110
Housing	6,299	5,574	10,866	9,615	39,581	25,250
Utilities	1,400	1,239	2,415	2,137	8,796	5,611
Medical allowance and reimbursement	-	-	-	-	1,776	1,409
Bonus	6,931	7,200	-	-	37,804	31,683
Club expenses	223	-	-	-	686	637
Others	4,989	4,412	-	-	14,248	13,931
	33,839	30,812	37,427	33,120	190,850	134,631
Post employment benefits						
Contribution to provident fund	-	516	-	-	7,640	5,611
	33,839	31,328	37,427	33,120	198,490	140,242
Number of persons	1	1	1	1	34	22

31.2 Certain executives are provided with company maintained vehicles.

32 Transactions with related parties

The related parties comprise associated undertakings, other related companies, key management personnel and post retirement benefit plan. The Company in the normal course of business carries out transactions with various related parties. Amounts due from and to related parties are shown under receivables and payables, if any, and remuneration of key management personnel is disclosed in note 31. Other significant transactions with related parties are as follows:

2024 2023 (Rupees in thousand) Relation with undertaking Nature of transaction Associated companies Purchase of services 232 202 Purchase of goods 349 14,911 Dividend paid 1,433,492 642,927 Key management personnel Dividend paid 91,915 41,060 Subsidiary Incorporation expense receivable - KPSL 43 Subsidiary Subscription money payable 1,000 Kohinoor Energy Limited Employee Contributions paid on behalf of employee and employer 29,956 28,382 Provident Fund

72 | KOHINOOR ENERGY LIMITED Annual Report 2024

32.1 The names of related parties with whom the Company has entered into transactions or had agreements / arrangements in place during the year and whose names have not been disclosed elsewhere in these financial statements are as follows:

Name of the related party	Basis of relationship	Percentage of shareholding
Red Communication Arts (Private) Limited	Common directorship	-
Pak Elektron Limited	Common directorship	-
Kel Power Solutions (Private) Limited	Wholly owned subsidiary	99.96%

All transactions with related parties are carried out on mutually agreed terms and conditions.

32.2 There was no related party incorporated outside the Pakistan with whom the company had entered into transactions.

	2024	2023
	MWh	MWh
Capacity and production		
Installed capacity - based on 8,784 hours (2023:8760 hours)	1,089,216	1,086,240
Actual energy delivered	207,615	329,160

0004

2022

Under utilization of available capacity is due to less demand by CPPA-G.

34 Financial risk management

34.1 Financial risk factors

33

The Company is exposed to a variety of financial risks: market risk (including currency risk, other price risk and interest rate risk), credit risk and liquidity risk. The Company's overall risk management program focuses on the unpredictability of financial markets and seeks to minimize potential adverse effects on the financial performance.

Risk management is carried out by the Company's finance department under policies approved by the Board of Directors ('BOD'). The Company's finance department evaluates and hedges financial risks based on principles for overall risk management, as well as policies covering specific areas, such as foreign exchange risk, interest rate risk, credit risk and investment of excess liquidity, provided by the BOD. All treasury related transactions are carried out within the parameters of these policies.

The Company's overall risk management procedures to minimize the potential adverse effects of financial market on the Company's performance are as follows:

a) Market risk

i) Currency risk

Currency risk is the risk that the fair value or future cash flows of a financial instrument will fluctuate because of changes in foreign exchange rates. Currency risk arises mainly from future commercial transactions or receivables and payables that exist due to transactions in foreign currencies.

The Company is exposed to currency risk arising from various currency exposures, primarily with respect to the United States Dollar (USD) and the Euro (EUR). Currently, the Company's foreign exchange risk exposure is restricted to amounts payable to foreign entities. However, the impact is not material, hence, it is not being detailed in these financial statements.

2024	2023
(Dollar)	(Dollar)

Trade and other payables

The following significant exchange rates were applied during the year:

	Averag	ge rate	Year-end spot rate	
	2024	2023	2024	2023
	(Rupees)	(Rupees)	(Rupees)	(Rupees)
EUR 1	306.90	264.00	298.41	314.27
USD 1	283.09	250.14	278.80	287.10

If the functional currency, at reporting date, had fluctuated by 5% against the Dollar / Euro with all other variables held constant, the impact on profit after taxation for the year would have Rs. Nil (2023: Rs. Nil). Currency risk sensitivity to foreign exchange movements has been calculated on a symmetric basis.

ii) Other price risk

Other price risk represents the risk that the fair value or future cash flows of a financial instrument will fluctuate because of changes in market prices (other than those arising from interest rate risk or currency risk), whether those changes are caused by factors specific to the individual financial instrument or its issuer, or factors affecting all similar financial instruments traded in the market. The Company is not exposed to equity price risk since there are no investments in equity instruments traded in the market at the reporting date. The Company is also not exposed to commodity price risk since it does not hold any financial instrument based on commodity prices.

iii) Interest rate risk

Interest rate risk represents the risk that the fair value or future cash flows of a financial instrument will fluctuate because of changes in market interest rates.

The Company has no significant long-term interest-bearing assets. The Company's interest rate risk arises from trade debts and short term borrowings. Borrowings obtained at variable rates expose the Company to cash flow interest rate risk. Similarly, trade debts on which the rate of interest on delayed payments is linked with State Bank of Pakistan reverse repo rate exposes the Company to cashflow interest rate risk.

At the reporting date, the interest rate profile of the Company's interest bearing financial instruments was:

KOHINOOR ENERGY LIMITED Annual Report 2024 74 I

		(Rupees in	thousand)
Floating rate instruments			
Financial assets			
Bank balances - savings accounts	- note 20.1	960,121	218,506
Trade debts - overdue		1,264,197	517,652
Financial liabilities			
Finances under mark up arrangements - secured	- note 9	(2,476,137)	(998,481)

2024

(251,819)

2023

(262,323)

Fair value sensitivity analysis for fixed rate instruments

The Company does not account for any fixed rate financial assets and liabilities at fair value through profit or loss. Therefore, a change in interest rate at the statement of financial position date would not affect profit or loss of the Company.

Cash flow sensitivity analysis for variable rate instruments

If interest rates on finances under mark up arrangements, at the year end date, fluctuate by 1% higher / lower with all other variables held constant, profit before tax would have been Rs. 24.76 million (2023: Rs. 9.98 million) higher / lower, mainly as a result of higher / lower interest expense on floating rate finances.

If interest rates on bank balances - savings accounts, at the year end date, fluctuate by 1% higher / lower with all other variables held constant, profit before tax would have been Rs. 9.60 million (2023: Rs. 2.19 million) higher / lower, mainly as a result of higher / lower interest rate expense on floating rate.

If interest rates on delayed payments on trade debts, at the year end date, fluctuate by 1% higher / lower with all other variables held constant, profit before tax would have been Rs. 12.64 million (2023: Rs. 5.18 million) higher / lower, mainly as a result of higher / lower interest rate expense on floating rate.

b) **Credit risk**

Credit risk represents the risk that one party to a financial instrument will cause a financial loss for the other party by failing to discharge an obligation. Credit risk mainly arises from deposits with banks, trade and other receivables.

The management assesses the credit quality of the customers, taking into account their financial position, past experience and other factors. Individual risk limits are set based on internal or external ratings in accordance with limits set by the Board. The utilization of these credit limits is regularly monitored. For banks and financial institutions, only independently rated parties with a strong credit rating are accepted.

i) **Exposure to credit risk**

Net exposure

The carrying amount of financial assets represents the maximum credit exposure. The maximum exposure to credit risk at the reporting date was as follows:

	2024	2020
	(Rupees in thousand)	
Long term loans and deposits	144	144
Trade debts	2,853,377	2,320,379
Loans, deposits and other receivables	226,182	194,489
Bank balances	964,493	219,679
	4,044,196	2,734,691

2024

2023

The credit risk on liquid funds is limited because the counter parties are banks with reasonably high credit ratings. The Company believes that it is not exposed to major concentration of credit risk and the risk attributable to trade debts and Workers' Welfare Fund and Worker's Profit Participation Fund receivable from Power Purchaser is mitigated by guarantee from the Government of Pakistan under the Implementation Agreement. Age analysis of trade receivable balances is as follows:

As of June 30, age analysis of trade debts was as follows:

	2024	2023	
	(Rupees in thousand)		
- Neither past due nor impaired	1,589,180	1,802,727	
- Past due 0 - 180 days	1,263,852	517,307	
- Past due 181 - 365 days	-	-	
- 1 - 2 years	-	-	
- More than 2 years	345	345	
	1,264,197	517,652	
	2,853,377	2,320,379	

ii) Credit quality of major financial assets

The credit quality of major financial assets that are neither past due nor impaired can be assessed by reference to external credit ratings (if available) or to historical information about counterparty default rate:

76 KOHINOOR ENERGY LIMITED Annual Report 2024

	Short Term	Long Term	Rating Agency	2024 (Rupees in	2023 thousand)
Trade debts					
CPPA-G	Not available			2,853,377	2,320,379
Other receivables					
CPPA-G	Not available			219,090	185,611
Cash at bank					
Bank Alfalah Limited	A1+	AAA	PACRA	-	-
Standard Chartered Bank					
(Pakistan) Limited	A1+	AAA	PACRA	2	2
Askari Bank Limited	A1+	AA+	PACRA	361,980	215,177
Habib Bank Limited	A-1+	AAA	VIS	8	8
AlBaraka Bank					
(Pakistan) Limited	A-1	A+	VIS	91	15
United Bank Limited	A-1+	AAA	VIS	1	1
National Bank of Pakistan	A1+	AAA	PACRA	37	167
Faysal Bank Limited	A1+	AA	PACRA	601,942	3,989
BankIslami Pakistan Limited	A1	AA-	PACRA	3	5
Dubai Islamic Bank					
Pakistan Limited	A-1+	AA	VIS	377	236
MCB Bank Limited	A1+	AAA	PACRA	1	28
Meezan Bank Limited	A-1+	AAA	VIS	51	51
				4,036,960	2,725,669

After giving due consideration to the strong financial standing of the banks and Government guarantee in case of CPPA-G, management does not expect non-performance by these counter parties on their obligations to the Company. Accordingly, the credit risk is minimal.

c) Liquidity risk

Liquidity risk is the risk that an entity will encounter difficulty in meeting obligations associated with financial liabilities.

Prudent liquidity risk management implies maintaining sufficient cash and the availability of funding through an adequate amount of committed credit facilities. Due to the dynamic nature of the Company's businesses, the Company manages liquidity risk by maintaining sufficient cash and the availability of funding through an adequate amount of committed credit facilities.

Management monitors the forecasts of the Company's cash and cash equivalents (note 30) on the basis of expected cash flow. This is generally carried out in accordance with practice and limits set by the Company. The Company's liquidity management policy involves projecting cash flows in each quarter and considering the level of liquid assets necessary to meet its liabilities, monitoring reporting date liquidity ratios against internal and external regulatory requirements, and maintaining debt financing plans.

The table below analyses the Company's financial liabilities into relevant maturity groupings based on the remaining period at the statement of financial position date to the contractual maturity date.

	Contractual Cashflows					
	Less than one year	One to five years	More than five years	Total contractual cashflows	Carrying amount	
	(Rupees in thousand)					
Finances under mark up						
arrangements	2,476,137	-	-	2,476,137	2,476,137	
Unclaimed dividend	17,830	-	-	17,830	17,830	
Trade and other payables	605,016	-	-	605,016	604,044	
Accrued finance cost	65,628	-	-	65,628	65,628	
	3,164,611	_	-	3,164,611	3,163,639	

The following are the contractual maturities of financial liabilities as at June 30, 2023:

	Contractual Cashflows				
	Less than one year	One to five years	More than five years	Total contractual cashflows	Carrying Amount
		(Rup	ees in thous	and)	
Finances under mark up					
arrangements	998,481	-	-	998,481	998,481
Unclaimed dividend	31,526	-	-	31,526	31,526
Trade and other payables	550,831	-	-	550,831	550,831
Accrued finance cost	112,768	-	-	112,768	112,768
	1,693,606	-	-	1,693,606	1,693,606

34.2 Fair value estimation

The carrying values of all financial assets and liabilities reflected in the financial statements approximate their fair values. Fair value is determined on the basis of objective evidence at each reporting date.

Amortized cost 2024 2023 (Rupees in thousand)

34.3 Financial instruments by categories

Financial assets as per statement of financial position

Long term loans and deposits	144	144
Trade debts	2,853,377	2,320,379
Loans, deposits and other receivables	226,182	194,489
Cash and cash equivalents	964,493	219,679
	4,044,196	2,734,691

Amortized cost			
2024	2023		
(Rupees in	thousand)		

Financial liabilities as per statement of financial position

Short term finances	2,476,137	998,481
Trade and other payables	605,016	550,831
Accrued finance cost	65,628	112,768
Unclaimed dividend	17,830	31,526
	3,164,611	1,693,606

34.4 Financial assets and financial liabilities subject to offsetting

There are no significant financial assets and financial liabilities that are subject to offsetting, enforceable master netting arrangements and similar agreements.

34.5 Capital risk management

The Company's objectives when managing capital are to safeguard the Company's ability to continue as a going concern in order to provide returns for shareholders and benefits for other stakeholders and to maintain an optimal capital structure to reduce the cost of capital.

The Company manages its capital structure and makes adjustments to it in the light of changes in economic conditions. In order to maintain or adjust the capital structure, the Company may adjust the amount of dividends paid to shareholders or issue new shares.

Consistent with others in the industry and the requirements of the lenders, the Company monitors the capital structure on the basis of gearing ratio. This ratio is calculated as net debt divided by total equity (as shown in statement of financial position). Net debt is calculated as non-current borrowings in these financial statements less cash and cash equivalents.

The gearing ratio has not been presented as the company has no non - current borrowings.

35 Reconciliation of liabilities arising from financing activities

	July 1, 2023	Accruals / Dividend Declared	Payments	June 30, 2024
Long term finance - secured: - Non-current portion of Long term finance - secured	-	-	-	-
- Current portion of long term finance - secured	-	-	-	-
Unclaimed dividend	31,526	2,457,149	(2,470,845)	17,830

	July 1, 2022	Accruals / Dividend Declared	Payments	June 30, 2023
Long term finance - secured: - Non-current portion of Long term finance - secured	-	-	-	-
- Current portion of long term finance - secured	28,070	833	(28,903)	-
Unclaimed dividend	14,739	1,101,481	(1,084,694)	31,526

36 Disclosure relating to Provident Fund

The investments by the provident fund have been made in accordance with the provisions of section 218 of the Companies Act, 2017 and the conditions specified thereunder.

37 Earnings per share

37.1 Basic earnings per share

Net profit for the year	Rupees in thousand	1,600,498	1,573,467
Weighted average number of ordinary shares	Number in thousand	169,459	169,459
Earnings per share	Rupees	9.44	9.29

37.2 Diluted earnings per share

A diluted earnings per share has not been presented as the Company does not have any convertible instruments in issue as at June 30, 2024 and June 30, 2023 which would have any effect on the earnings per share if the option to convert is exercised.

38 Date of authorization for issue

These financial statements were authorized for issue on September 25, 2024 by the Board of Directors of the Company.

39 Events after the reporting date

- 39.1 The company has paid the subscription money of KEL Power Solutions (Private) Limited amounting to Rs. 1.00 million on July 19, 2024.
- 39.2 The Board of Directors have proposed an interim dividend for the subsequent period of Rs. 7 per share amounting to Rs. 1,186.21 million at their meeting held on Sep 19, 2024. These financial statements do not include the effect of the above dividend which will be accounted for in the period in which it is approved.

40 Corresponding figures

Corresponding figures where necessary, have been rearranged for the purposes of comparison. No significant rearrangement or reclassification has been made during the year ended June 30, 2024.

Chief Financial Officer

Chief Executive Officer

Director

2024

2023





Key features:

- **III** Licensed Entities Verification
- Scam meter*
- a Jamapunji games*
- Tax credit calculator*
- Company Verification
- Insurance & Investment Checklist
- 1st FAQs Answered

Be aware, Be alert, Be safe

Learn about investing at www.jamapunji.pk

- Stock trading simulator (based on live feed from KSE)
- IIII Knowledge center
- Risk profiler*
- Financial calculator
- Subscription to Alerts (event notifications, corporate and regulatory actions)
- Jamapunji application for mobile device
- Online Quizzes

jamapunii pk

@jamapunji_pk



labble for dissertional for an deniet and him deniets.

PATTERN OF SHAREHOLDING

AS AT JUNE 30, 2024

No. of	Shareholding		Total
Shareholding	From	То	Shares Held
346	1	100	10,756
524	101	500	213,668
381	501	1,000	354,200
779	1,001	5,000	2,216,604
253	5,001	10,000	1,994,213
88	10,001	15,000	1,109,073
58	15,001	20,000	1,075,839
38	20,001	25,000	878,849
34	25,001	30,000	957,015
16	30,001	35,000	525,150
18	35,001	40,000	688,744
9	40,001	45,000	391,821
16	45,001	50,000	791,600
10	50,001	55,000	523,749
1	55,001	60,000	60,000
5	60,001	65,000	315,000
4	65,001	70,000	272,645
7	70,001	75,000	509,793
2	75,001	80,000	156,000
2	80,001	85,000	166,625
1	85,001	90,000	88,000
2	90,001		182,000
		95,000	892,500
9	95,001	100,000	103,382
1	100,001	105,000	109,000
1	105,001	110,000	117,000
1	115,001	120,000	
3	125,001	130,000	383,554
2	135,001	140,000	273,000
3	145,001	150,000	446,500
1	155,001	160,000	160,000
1	170,001	175,000	171,000
1	185,001	190,000	190,000
4	195,001	200,000	800,000
1	205,001	210,000	205,500
1	210,001	215,000	214,000
1	215,001	220,000	216,000
1	220,001	225,000	225,000
1	230,001	235,000	231,500
1	235,001	240,000	239,000
1	240,001	245,000	244,930
1	275,001	280,000	279,500
1	290,001	295,000	295,000
1	295,001	300,000	300,000
1	320,001	325,000	325,000
1	355,001	360,000	356,000
1	405,001	410,000	409,750
2	450,001	455,000	900,196
1	455,001	460,000	458,098
1	465,001	470,000	466,631
1	480,001	485,000	483,000
2	495,001	500,000	1,000,000

82 KOHINOOR ENERGY LIMITED Annual Report 2024

PATTERN OF SHAREHOLDING

AS AT JUNE 30, 2024

No. of	Sha	Total	
Shareholding	From	То	Shares Held
1	550,001	555,000	550,098
2	650,001	655,000	1,306,757
1	665,001	670,000	665,600
1	775,001	780,000	780,000
1	1,095,001	1,100,000	1,100,000
1	1,175,001	1,180,000	1,175,895
2	1,495,001	1,500,000	3,000,000
1	3,385,001	3,390,000	3,389,171
1	5,695,001	5,700,000	5,700,000
1	5,795,001	5,800,000	5,800,000
1	6,255,001	6,260,000	6,256,933
1	6,595,001	6,600,000	6,599,000
1	7,900,001	7,905,000	7,902,999
1	10,815,001	10,820,000	10,818,000
1	20,855,001	20,860,000	20,856,445
1	23,480,001	23,485,000	23,481,252
1	46,100,001	46,105,000	46,100,079
2,660			169,458,614

Categories of Shareholders	Shares Held	Percentage
Directors, Chief Executive Officer, and their spouse and minor children	58,563,950	34.5594
Associated Companies, undertakings and related parties. (Parent Company)	46,566,710	27.4797
NIT and ICP	651,757	0.3846
Banks Development Financial Institutions, Non Banking Financial Institutions.	6,611,907	3.9018
Insurance Companies	30,000	0.0177
Modarabas and Mutual Funds	49,000	0.0289
Shareholders holding 10% or more	90,437,776	53.3687
General Public		
a. Local	48,688,725	28.7319
b. Foreign	4,625	0.0027
Others (to be specified)		
1- Investment Companies2- Pension Funds3- Others Companies4- Joint Stock Companies	1,100,187 24,282 1,332,502 2,435,418	0.6492 0.0143 0.7863 1.4372
5- Foreign Companies	3,399,551	2.0061

CATEGORIES OF SHAREHOLDING REQUIRED UNDER CODE OF CORPORATE GOVERNANCE (CCG)

AS AT JUNE 30, 2024

Sr. No.	Name	No. of Shares Held	Percentage
	Associated Companies, Undertakings and Related Parties (Name Wise):		
1 2	MRS. AMBER HAROON SAIGOL W/O M. AZAM SAIGOL (CDC) MR. M. AZAM SAIGOL (CDC)	46,100,079 466,631	27.2043 0.2754
	Mutual Funds (Name Wise Detail)	-	-
	Directors, CEO and their Spouse and Minor Children (Name Wise):		
1	MR. M. NASEEM SAIGOL (CDC)	23,481,252	13.8566
2	MRS. SEHYR SAIGOL W/O MR. M. NASEEM SAIGOL (CDC)	7,902,999	4.6637
3	MR. MUHAMMAD ZEID YOUSUF SAIGOL (CDC)	6,258,433	3.6932
4	MR. MUHAMMAD MURAD SAIGOL (CDC)	20,856,445	12.3077
5	SYED MANZAR HASSAN (CDC)	500	0.0003
6	MR. MUHAMMAD OMER FAROOQ (CDC)	63,321	0.0374
7	MRS. SADAF KASHIF	500	0.0003
8	MR. FAISAL RIAZ	500	0.0003
	Executives:	106,575	0.0629
	Public Sector Companies & Corporations:	-	-
	Banks, Development Finance Institutions, Non Banking Finance Companies, Insurance Companies, Takaful, Modarabas and Pension Fund	6,715,189 s :	3.9627
	Shareholders holding five percent or more voting interest in the listed con	npany (Name W	ise)
S. No.	Name	Holding	% AGE
1	MRS. AMBER HAROON SAIGOL W/O M. AZAM SAIGOL	46,100,079	27.2043
2	MR. M. NASEEM SAIGOL (CDC)	23,481,252	13.8566
3	MR. MUHAMMAD MURAD SAIGOL (CDC)	20,856,445	12.3077
4	MR. NISAR AHMED (CDC)	10,818,000	6.3839
	All trades in the shares of the listed company, carried out by its Directors, Secretary and their spouses and minor children:	CEO, CFO, Cor	npany
S. No.	NAME	SALE	PURCHASE
1	MR. MUHAMMAD OMER FAROOQ (CDC)	37,000	_

Notes		

PROXY FORM

Ledger Folio/CDC A/C No.				Share	es Held	
I/We						
of	being	member(s)	of	Kohinoor	Energy	Limited
hereby appoint						
of	or failing him					
of	as my/our P	roxy in my/ou	ır abs	ence to atter	nd and vote	for me/us
and on my/our behalf at the 31st Annu	ual General Meet	ing of the Co	mpan	y to be held	on October	24, 2024
(Thursday) at 13:00 at Islamabad Club	, Main Murree Ro	ad, Islamaba	d. and	d/or at any ad	journment t	hereof.
As witness my/our hand(s) this		da	ay of			2024
signed by						
in the presence of						
	Signed by					
Witness:		:			Reve	anue
Name CNIC No	Name CNIC No	 D			Star Rs.	nps
Address		3			113.	J

Notes:

A member entitled to attend and vote at this meeting may appoint a proxy. Proxies, in order to be effective, must be received at Head Office/Shares Department of the Company situated at plant site Near Tablighi Ijtima, Raiwind Bypass, Lahore not less than forty-eight hours before the time for holding the meeting and must be duly stamped, signed and witnessed.

For CDC Account Holders/Corporate Entities

In addition to the above, the following requirements be met:

- (i) Attested copies of CNIC or the passport of the beneficial owners and the proxy shall be provided with the proxy form.
- (ii) In case of a corporate entity, the Board of Directors resolution/power of attorney with specimen signature shall be submitted (unless it has been provided earlier) along with proxy form to the Company.
- (iii) The proxy shall produce his original CNIC or original passport at the time of attending the meeting.

كوه نورانر جي لمبيرير	پراکسی فارم
سى ڈسىسى كاشراكتى آئى ڈىنمبر	عام خصص بمطابق شئير رجسر ڈا فوليونمبر
	مارس انهم
۔۔۔۔۔۔۔۔۔۔۔ کواپنی جگہہ، بروز جمعرات 24 اکتو بر2024 کودو پہرایک بج نعقد یاملتوی ہونے والے سالا نہ اجلاس عام میں رائے دہندگی کے لیے اپنانما ہندہ مقرر کرتا/ کرتی ہوں۔	ساكن
<u></u>	گوابی:
2-د تنتخط	1_دشتخط نام.
•	پیت. قومی شناختی کارؤنمبر.
د شخط (د شخط کمپنی کے یاس د شخط کے نمونہ کے مطابق ہوں)	
قومی شناختی کار دُنمبر اپاسپورٹ نمبر	ضروری:

(i) پراکسیز کے موثر ہونے کے لیے لازم ہے کہ وہ اجلاس ہے 48 گھنٹے ال کمپنی کوموصول ہوں۔ پراکسی کا کمپنی کارکن ہونا ضروری نہیں ہے کہ ڈی سی کے جھس یافت گان اوران کے نمائندوں سے التماس ہے كەدە اپنے كمپيوٹرائز ڈقوى شاختى كارڈيا پاسپورٹ كى تصديق شدەكا بى پراكسى فارم كےساتھ كمپنى ميں جمع كرائيس

(ii) پراکسی کوا جلاس کے وقت اپنااصل قو می شناختی کا رڈیا اصل پارسپورٹ پیش کرنا ہوگا۔

. (iii) کارپوریٹ اینٹٹی کی صورت میں ڈائر کیٹرز کی قرارداد/پاورآ ف اٹارنی معینا مز دفر د کے دستخط کانمونہ (اگر پہلے فراہم نہ کئے گئے ہوں) پراکسی فارم کے ہمراہ کمپنی کو پیش کرنے ہوں گے۔





Contribution to Social Welfare









www.kel.com.pk